





Indian Telecom Security Assurance Requirements (ITSAR) भारतीय दूरसंचार सुरक्षा आश्वासन आवश्यकताएँ (भा.दू.सु.आ.आ.)

Equipment Identity Register (EIR) of 5G

ITSAR Number: ITSAR111152403

ITSAR Name: NCCS/ITSAR/Core Equipment/5G Sub-systems/ Equipment Identity

Register (EIR) of 5G

Date of Release: 22.03.2024 Version: 1.0.0

Date of Enforcement:

© रा.सं.सु.कें., २०२४ © NCCS, 2024

MTCTE के तहत जारी: Issued under MTCTE by:

राष्ट्रीय संचार सुरक्षा केंद्र (रा.सं.सु.कें.) दूरसंचार विभाग, संचार मंत्रालय भारत सरकार सिटी दूरभाष केंद्र, एसआर नगर, बैंगलोर-५६००२७, भारत

National Centre for Communication Security (NCCS)

Department of Telecommunications

Ministry of Communications

Government of India

City Telephone Exchange, SR Nagar, Bangalore-560027, India

About NCCS

National Centre for Communication Security (NCCS), with headquarters at Bengaluru was set up in 2018 with the objective to establish and operationalize a framework of security testing and certification within the country. NCCS is mandated to prepare Telecom security requirements/standards called Indian Telecommunication Security Assurance Requirements (ITSAR) that addresses the country specific security needs in telecommunication landscape and notify the same.

ITSAR Number: ITSAR111152403 Page 1 of 70

Document History

Sr	Title	ITSAR No.	Version	Date of	Remark
No.				Release	
1.	Equipment Identity Register (EIR) of 5G	ITSAR111152403	1.0.0	22.03.2024	First release

ITSAR Number: ITSAR111152403

Page 2 of 70

Table of Contents

A) Outline	
B) Scope	7
C) Conventions	
Chapter 1 - Overview	
Chapter 2- Common Security Requirements	15
Section 2.1: Access and Authorization	
2.1.1 Authentication for Product Management and Maintenance interfaces	
2.1.2 Management Traffic Protection	
2.1.3 Role-based access control policy	
2.1.4 User Authentication – Local/Remote	
2.1.5 Remote login restrictions for privileged users	
2.1.6 Authorization Policy	
2.1.7 Unambiguous identification of the user & group accounts	
Section 2.2: Authentication Attribute management	17
2.2.1 Authentication Policy	
2.2.2 Authentication Support – External	18
2.2.3 Protection against brute force and dictionary attacks	
2.2.4 Enforce Strong Password	
2.2.5 Inactive Session timeout	
2.2.6 Password Changes	
2.2.7 Protected Authentication feedback	
2.2.8 Removal of predefined or default authentication attributes	
2.2.9 Logout function	
2.2.10 Policy regarding consecutive failed login attempts	
2.2.11 Suspend accounts on non-use	
Section 2.3: Software Security	
2.3.1 Secure Update	
2.3.2 Secure Upgrade	
2.3.3 Source code security assurance	
2.3.4 Known Malware and backdoor Check	
2.3.5 No unused software	
2.3.6 Unnecessary Services Removal	
2.3.7 Restricting System Boot Source	
2.3.8 Secure Time Synchronization	
2.3.9 Restricted reachability of services	
2.3.10 Self Testing	26
Section 2.4: System Secure Execution Environment	
2.4.1 No unused functions	
2.4.2 No unsupported components	
2.4.3 Avoidance of Unspecified mode of Access	
Section 2.5: User Audit	
2.5.1 Audit trail storage and protection	
2.5.2 Audit Event Generation	
2.5.3 Secure Log Export	32

2.5.4 Logging access to personal data	33
Section 2.6: Data Protection	33
2.6.1 Cryptographic Based Secure Communication	33
2.6.2 Cryptographic Module Security Assurance	33
2.6.3 Cryptographic Algorithms implementation Security Assurance	34
2.6.4 Protecting data and information – Confidential System Internal Data	
Requirements	34
2.6.5 Protecting Data and Information in Storage	35
2.6.6 Protection against Copy of Data	35
2.6.7 Protection against Data Exfiltration - Overt Channel	35
2.6.8 Protection against Data Exfiltration - Covert Channel	
2.6.9 System robustness against unexpected input	36
2.6.10 Security of backup data	36
2.6.11 Secure deletion of sensitive data	37
Section 2.7: Network Services	
2.7.1 Traffic Filtering – Network Level Requirement	
2.7.2 Traffic Separation	
2.7.3 Traffic Protection – Anti-Spoofing	
Section 2.8: Attack Prevention Mechanism	
2.8.1 Network Level and application - level DDoS	38
2.8.2 Excessive Overload Protection	
2.8.3 Interface robustness requirements	
Section 2.9: Vulnerability Testing Requirements	
2.9.1 Fuzzing – Network and Application Level	
2.9.2 Port Scanning	
2.9.3 Vulnerability Scanning	
Section 2.10: Operating Systems	
2.10.1 Growing Content Handling	
2.10.2 Handling of ICMP	
2.10.3 Authenticated Privilege Escalation only	
2.10.4 System account identification	
2.10.5 OS Hardening - Minimized kernel network functions	
2.10.6 No automatic launch of removable media	
2.10.7 Protection from buffer overflows	
2.10.8 External file system mount restrictions	
2.10.9 File-system Authorization privileges	
2.10.10 SYN Flood Prevention	
2.10.11 Handling of IP options and extensions	
2.10.12 Restrictions on running Scripts / Batch-processes	
2.10.13 Restrictions on Soft-Restart	
Section 2.11: Web Servers	
2.11.1 HTTPS	
2.11.2 Webserver logging	
2.11.3 HTTPS input validation	
2.11.4 No system privileges	
2.11.5 No unused HTTPS methods	47

2.11.6 No unused add-ons	47
2.11.7 No compiler, interpreter, or shell via CGI or other server-side scripting	48
2.11.8 No CGI or other scripting for uploads	
2.11.9 No execution of system commands with SSI	48
2.11.10 Access rights for web server configuration	48
2.11.11 No default content	
2.11.12 No directory listings	49
2.11.13 Web server information in HTTPS headers	49
2.11.14 Web server information in error pages	49
2.11.15 Minimized file type mappings	
2.11.16 Restricted file access	
2.11.17 HTTP User sessions	50
Section 2.12: General SBA/SBI Aspects	50
2.12.1 No code execution or inclusion of external resources by JSON parsers	
2.12.2 Validation of the unique key values in Information Elements (IEs)	51
2.12.3 Validation of the IEs limits	
2.12.4 Protection at the transport layer	51
2.12.5 Authorization token verification failure handling within one PLMN	52
2.12.6 Protection against JSON injection attacks	
Section 2.13: Other Security Requirements	
2.13.1 Remote Diagnostic Procedure – Verification	
2.13.2 No System Password Recovery	
2.13.3 Secure System Software Revocation	
2.13.4 Software Integrity Check- Installation	53
2.13.5 Software Integrity Check- Boot	
2.13.6 Unused Physical and Logical Interfaces Disabling	54
2.13.7 Predefined accounts shall be deleted or disabled	
2.13.8 Correct handling of client credentials assertion validation failure	54
2.13.9 Isolation of Compromised Element	
Chapter 3- Specific Security Requirements	
Section 3.1: 5G-EIR Database related requirements	
3.1.1 Removal of default accounts in database	56
3.1.2 Renaming of root/admin account in the database	56
3.1.3 Removal of default database	
3.1.4 Password management for the database	56
3.1.5 Protection of the 5G-EIR database	57
3.1.6 Database specific logging	58
3.1.7 User privileges on the database	58
3.1.8 Unique Identity	58
3.1.9 Protection from attacks	58
3.1.10 5G-EIR Database Integrity	59
3.1.11 5G-EIR Database Availability	59
3.1.12 Support for 'Data Redaction' and 'Data Masking' feature	
3.1.13 Terminate session on logout or session termination event	59
3.1.14 Fail in known secure state	59
3.1.15 Disable server-side scripting if not needed	60

3.1.16 Database backup	60
3.2 N5g-eir_EquipmentIdentityCheck API Scope related	
Annexure-I	
Annexure-II	64
Annexure-III	
Annoviro-IV	60

A) Outline

The objective of this document is to present a comprehensive, country-specific security requirements for the Equipment Identity Register of 5G Core. As a service point for equipment identification, 5G-EIR terminates the interface from AMF. Main functionality of 5G-EIR is to check Permanent Equipment Identifier status of mobile device so that network services could be provided to that device.

The specifications produced by various regional/ international standardization bodies/ organizations/associations like 3GPP, International Telecommunications Union-Telecommunications Sector (ITU-T), International Organization for Standardization (ISO), European Telecommunications Standards Institute (ETSI), Internet Engineering Task Force (IETF), Internet Research Task Force (IRTF), GSM Association (GSMA), Telecommunications Standards Development Society India (TSDSI) along with the country-specific security requirements are the basis for this document. The Telecommunication Engineering Center (TEC)/TSDSI references made in this document implies that the respective clause has been adopted as it is or with certain modifications.

This document commences with a brief description of 5G system architecture, 5G-EIR and its functionalities and then proceeds to address the common and entity specific security requirements of 5G-EIR.

B) Scope

This document targets on the security requirements of the 5G Core EIR network function. This document does not cover the security requirements at the virtualization and infrastructure layers. Remote Access regulations are governed by the Licensing Wing of Department of Telecommunications (DoT).

C) Conventions

- 1. Must or shall or required denotes the absolute requirement of a particular clause of ITSAR.
- 2. Must not or shall not denote absolute prohibition of a particular clause of ITSAR.
- 3. Should or Recommended denotes that the particular clause of ITSAR may be ignored under justifiable circumstances but after careful examination of its implications.
- 4. Should not or not Recommended denotes the opposite meaning of (3) above

ITSAR Number: ITSAR111152403 Page 7 of 70

Chapter 1 - Overview

1.1 Introduction

The fifth generation of mobile technologies (5G) is expected to connect people, things, data, applications, transport systems and cities in a smart networked communication environment. 5G is standardized by the 3rd Generation Partnership Project (3GPP) and the requirements framework for 5G are specified by ITU under IMT-2020. The usage scenarios/use cases identified for 5G are i) Enhanced Mobile Broadband (eMBB) ii) Massive Machine Type Communication (mMTC) and iii) Ultra Reliable and Low Latency Communications (URLLC).

1.2 5G Architecture

The 5G architecture supports various service deployments by using techniques like Software Defined Networking (SDN) and Network Function Virtualization (NFV). The generic 5G system (5GS) architecture consists of User Equipment (UE), Radio Access Network (RAN), supporting 3GPP (e.g., New Radio (NR) and Evolved Universal Terrestrial Radio Access (E-UTRA)), as well as non-3GPP access (e.g., Wireless Local Area Network (WLAN)) and 5G Core Network. The 5G NR base station is called Next Generation Node B (gNB). The deployment strategies possible are Non-Stand Alone (NSA) and Stand Alone (SA). SA denotes 5G NR RAN connected to 5G Core Network. In NSA mode, 5G NR RAN (gNBs) gets connected to Fourth Generation (4G)'s Evolved Packet Core (EPC) but uses 4G Long Term Evolution (LTE) eNodeBs as anchor in the control plane.

1.2.1 5G Core Network

Core network is the central part of the mobile network. 5G Core network provides authentication, security, mobility management, session management services and allows the subscribers through access and authorization to avail the services.

These functionalities of the 5G Core Network are supported using 3GPP defined processing functions specified as "network functions". A network function can be realized in different ways, e.g., as a network element on a dedicated hardware, or as a software instance running on a dedicated hardware, or as a virtualised function instantiated on shared (cloud) infrastructure. The salient features of the 5G Core Network are as follows:

- a) Separation of Control Plane and User Plane.
- b) Service Based Architecture (SBA)
- c) Network Slicing Support
- d) Enable usage of Network Function Virtualization (NFV) and Software Defined Networking (SDN)
- e) Access Agnostic

ITSAR Number: ITSAR111152403 Page 8 of 70

- f) Framework for policy control and support of QoS
- g) Secure exposure of network capability to 3rd party providers.
- h) Storage of subscription data, subscriber access authentication, authorization and security anchoring

In an SBA framework, the individual elements are defined as Network Functions (NFs) instead of Network entities. Through Service Based Interface (SBI), an NF consumes services offered by other NFs. RESTful APIs are used in 5G SBA which use HTTP/2 as the application layer protocol. Service based architecture for the 5G system is shown in Figure 1 including some important core network functions.

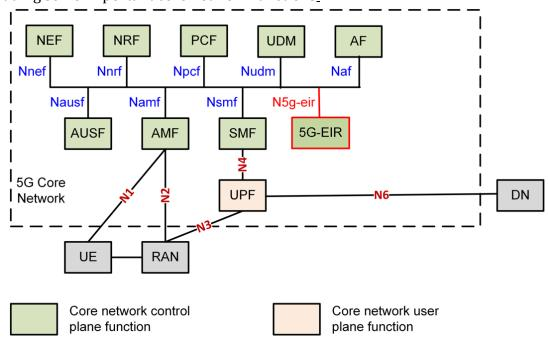


Figure 1: Service based architectural view of 5GS [Adapted from TSDSI STD T1.3GPP 23.501-17.6.0 V1.2.0]

Some of the core network functions and their respective functionalities are as follows:

- 1) Access and Mobility Management Function (AMF): Some of the functionalities of AMF are registration management, connection management, mobility management, access authentication and authorization, termination of Non-Access Stratum (NAS) and support for Short Message Service (SMS).
- 2) Session Management Function (SMF): Some of the functionalities of SMF are session establishment, modification and release, UE Internet Protocol (IP) address allocation and management, charging data collection and termination of interfaces towards Policy Control Function (PCF).
- 3) Authentication Server Function (AuSF): AuSF resides in the Home Network. It supports UE authentication for 3GPP and non-3GPP accesses.

- 4) User Plane Function (UPF): Some of the UPF functionalities include packet routing and forwarding, policy enforcement and QoS handling (related to user plane part) and traffic usage reporting for user planes. It is the anchor point for UE in case of Intra or Inter RAT mobility.
- 5) Application Function (AF): It interacts with the 3GPP Core Network to provide services, influences traffic routing by accessing Network Exposure Function (NEF) (and possibly PCF) and by interacting with the policy framework for policy control. In case of existence of more than one PCF in the CN, it reaches the concerned PCF through Binding Support Function (BSF).
- 6) Network Exposure Function (NEF): Some of the functionalities of NEF are exposure of capabilities, events and analytics, and secure provisioning of information from external applications to the 5G network.
- 7) Network Repository Function (NRF): NRF supports service discovery function and maintains NF profiles of available NF instances and their supported services. It receives NF discovery request from NF instances and provides information of the discovered NF instances to them.
- 8) Policy Control Function (PCF): PCF functionalities include support for a unified policy framework to govern the network behavior. PCF provides policy rules to control plane for enforcement and accesses subscription information relevant to policy decisions from Unified Data Repository (UDR).
- 9) Unified Data Management (UDM): Some of the UDM functionalities are user identification handling, access authorization based on subscription data and UE's serving NF registration management.
- 10) 5G-Equipment Identity Register (5G-EIR): It's functionality is to check the status of Permanent Equipment Identifier (PEI) of an equipment, which wants to operate in a network, against 'allowed', 'prohibited' and 'tracked' listed sets.

Any network function in the control plane can enable other authorized network functions to access their services using standard service-based interfaces.

Figure 2 shows reference point representation for a few functions of the core network. Point to point reference points are shown between two network functions, for example N11 between AMF and SMF.

ITSAR Number: ITSAR111152403 Page 10 of 70

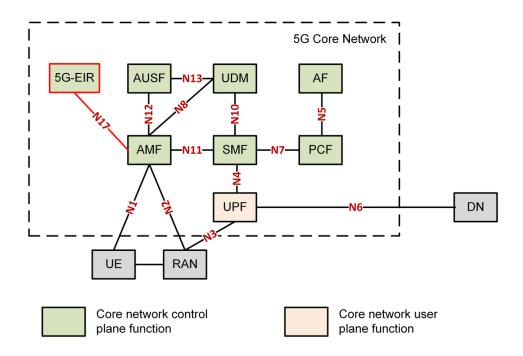


Figure 2: Reference point representation for [Adapted from TSDSI STD T1.3GPP 23.501-17.6.0 V1.2.0]

1.3 General Security Architecture for 5G System

The 5G System works on the principle of service-based architecture which presents the need for consideration of security aspects. Secure interactions between the network functions are governed by the security features, i.e., Confidentiality, Integrity and Availability. The architecture enabling secure communications between the network entities is shown in Figure 3.

Mobile Equipment is served by 3GPP and non-3GPP access networks to facilitate connectivity with the Core Network. When MEs are outside the coverage area of the Home Environment (their primary service provider), they are served by the Visiting Network (as serving network). When the ME is in the coverage area of its primary service provider, there will be no distinction between the Serving Network (SN) and Home Environment (HE), they will be one and the same. ME's communication with the provider network is enabled using the Universal Subscriber Identity Module (USIM).

User Application is the application layer in the UE, which facilitates user interaction with provider application. Provider Application communicates with the user application using the logical link established through the 5G System.

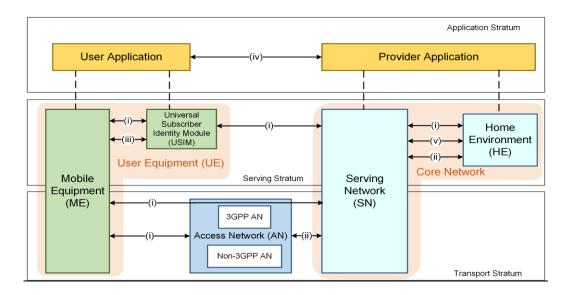


Figure 3: Overview of the security architecture [Adapted from TSDSI STD T1.3GPP 33.501-17.7.0 V1.1.0]

The security features and the security mechanisms for the 5G System and the 5G Core can be categorized in following domains:

- a) Network Access security: UEs are authenticated and provided access to the network using security features of this domain. It provides secure access via the 3GPP and non-3GPP networks, in particular protects radio interfaces against attacks. In addition, it includes security context delivery from Serving Network (SN) to Access Network (AN) to support access security.
- b) Network Domain security: The security features of this domain allow network nodes to securely exchange signaling data and user plane data.
- c) User domain security: Users can securely access the mobile equipment using security features of this domain.
- d) Application domain security: The features of this security domain facilitate secure exchange of messages between applications in user domain and provider domain.
- e) SBA domain security: The security features of this domain facilitate secure communication between NFs over the service-based interfaces within the serving network domain and other network domains.
- f) Visibility and configurability of security: The security features of this domain provide information about availability of security features to the user. This domain is not shown in the figure.

The following sections cover the overview of the 5G-EIR support in 5GS, functionalities, and security aspects.

1.4 5G-Equipment Identity Register (5G-EIR)

5G-EIR is an optional network function that supports the functionality of checking the status of Permanent Equipment Identifier (PEI) (i.e., to check that it has not been prohibited). In 5G, PEI is defined for the 3GPP UEs accessing the 5G System. The UE shall present the PEI to the network (AMF) together with an indication of the PEI format being used. AMF shall include the PEI as a query parameter to 5G-EIR and, optionally, the SUPI and/or GPSI may also be included. 5G-EIR checks for the PEI, against listed sets for PEI's permission status. Three registers are defined, known as "allowed lists", "tracked lists" and "prohibited lists":

- a. The **allowed list** is composed of all **number series** of equipment identities that are permitted for use. (WHITELISTED)
- b. The **prohibited list** contains all equipment identities that belong to equipment that need to be barred. (BLACKLISTED)
- c. The **tracked list** contains equipment identities that are not barred (unless on the prohibited list or not on the allowed list), but are tracked by the network (for evaluation or other purposes). (GREYLISTED)

In the sense of tracking of legit user equipment, security of 5G-EIR and mitigation of vulnerabilities becomes an important aspect.

1.4.1 Architectural representation for 5G-EIR

N5g-eir is a Service-based interface exhibited by 5G-EIR (5G-Equipment Identity Register). The reference point N17 (see Fig 4 below) shows the interaction between the 5G-Equipment Identity Register 5G-EIR and the AMF (Access and Mobility Management Function) enabling the check of the status of the mobile equipment identity.

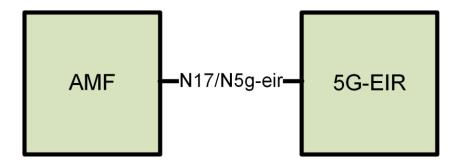


Figure 4: Non-roaming architecture for EIR Services in 5GS [Ref: TSDSI STD T1.3GPP 29.511- V18.1.0]

ITSAR Number: ITSAR111152403 Page 13 of 70

5G-EIR security aspects

5G-EIR receives the control plane data through the service-based N5g-eir interface and it covers SBA Domain security aspects. Security of the PEI/IMEI storage resource in 5G-EIR, i.e., a database, and its storage aspects are very important.

Other than the N17 reference point interface, 5GC network is configured with the 5G-EIR to serve the home PLMN of the NF consumer requesting the 5G-EIR service, i.e., no roaming interface is defined.

Security aspects of the interface for Operations, Administration and Management (OAM) are also considered as 5G-EIR may have interfaces with the OAM system to facilitate system level services.

ITSAR Number: ITSAR111152403 Page 14 of 70

Chapter 2- Common Security Requirements

Section 2.1: Access and Authorization

2.1.1 Authentication for Product Management and Maintenance interfaces

Requirement:

There is mutual authentication of entities for management interfaces on 5G-EIR, the authentication mechanism can rely on the management protocols used for the interface or other means.

Secure cryptographic controls prescribed in Table 1 of the latest document "Indian Telecom Security Assurance Requirements (ITSAR) for Cryptographic Controls" shall only be used for SMSF management and maintenance.

[Ref [3]: TSDSI STD T1.3GPP 33.117-17.1.0 V1.1.0 Section 4.2.3.4.4.1]

2.1.2 Management Traffic Protection

Requirement:

5G-EIR management traffic (information exchanged during interactions with OAM) shall be protected strictly using secure cryptographic controls prescribed in Table 1 of the latest document "ITSAR for Cryptographic Controls" only.

[Ref [3]: TSDSI STD T1.3GPP 33.117-17.1.0 V.1.0.0. Section 4.2.3.2.4]

2.1.3 Role-based access control policy

Requirement:

5G-EIR shall support Role-Based Access Control (RBAC). A role-based access control system uses a set of controls that determines how users interact with domains and resources. The RBAC system controls how users or groups of users are allowed access to the various domains (the domains could be Fault Management, Performance Management, System Admin, etc.) and what type of operation they can perform, i.e., the specific operation command or command group (e.g., View, Modify, Execute). 5G-EIR support RBAC with minimum of 3 user roles, in particular, for OAM privilege management for 5G-EIR Management and Maintenance, including authorization of the operation for configuration data and software via the network product console interface.

[Ref [3]: TSDSI STD T1.3GPP 33.117-17.1.0 V.1.0.0. Section 4.2.3.4.6.2]

ITSAR Number: ITSAR111152403 Page 15 of 70

Note: The reference to Console interface may not be applicable here for Generalized Virtual Network Product (GVNP) Models of Type 1& 2

2.1.4 User Authentication - Local/Remote

Requirement:

The various user and machine accounts on a system shall be protected from misuse. To this end, an authentication attribute is typically used, which, when combined with the username, enables unambiguous authentication and identification of the authorized user. Authentication attributes include

- i) Cryptographic keys
- ii) Token
- iii) Passwords

This means that authentication based on a parameter that can be spoofed (e.g., phone numbers, public IP addresses or Virtual Private Network (VPN) membership) is not permitted. Exceptions are attributes that cannot be faked or spoofed by an attacker. Minimum two of the above Authentication attributes shall be mandatorily combined for protecting all the accounts from misuse. An exception to this requirement is local access and machine accounts where at least one authentication attribute shall be supported.

[Ref [3]: TSDSI STD T1.3GPP 33.117-17.1.0 V1.1.0. Section 4.2.3.4.2.1]

2.1.5 Remote login restrictions for privileged users

Requirement:

Direct Login to 5G-EIR as root or equivalent highest privileged user shall be limited to the system console only. Root user will not be allowed to login to 5G-EIR remotely.

This remote root user access restriction is also applicable to application software's / tools such as TeamViewer, desktop sharing which provide remote access to the 5G-EIR.

[Ref [3]: TSDSI STD T1.3GPP 33.117-17.1.0 V.1.0.0. Section 4.3.2.6]

Note: This clause may not be applicable to GVNP Type-I.

2.1.6 Authorization Policy

Requirement:

ITSAR Number: ITSAR111152403 Page 16 of 70

The authorizations for accounts and applications shall be reduced to the minimum required for the tasks they have to perform.

Authorizations to a system shall be restricted to a level in which a user can only access data and use functions that he needs in the course of his work. Suitable authorizations shall also be assigned for access to files that are components of the operating system or of applications or that are generated by the same (e.g., configuration and logging files).

Alongside access to data, execution of applications and components shall also take place with rights that are as low as possible. Applications should not be executed with administrator or system rights.

[Ref [3]: TSDSI STD T1.3GPP 33.117-17.1.0 V.1.0.0. Section 4.2.3.4.6.1]

2.1.7 Unambiguous identification of the user & group accounts

Requirement:

Users shall be identified unambiguously by the 5G-EIR.

5G-EIR shall support the assignment of individual accounts per user, where a user could be a person, or, for Machine Accounts, an application, or a system.

5G-EIR shall not enable the use of group accounts or group credentials, or sharing of the same account between several users.

[Ref [3]: TSDSI STD T1.3GPP 33.117-17.1.0 V.1.0.0. Section 4.2.3.4.1.2]

Section 2.2: Authentication Attribute management

2.2.1 Authentication Policy

Requirement:

The usage of a system function without successful authentication on basis of the user identity and at least two authentication attributes shall be prevented. For machine accounts and local access one authentication attribute will be sufficient. System functions comprise, for example network services (like Secure Shell (SSH), Secure File Transfer Protocol (SFTP), Web services), local access via a management console, local usage of operating system and applications. This requirement shall also be applied to accounts that are only used for communication between systems.

[Ref [3]: TSDSI STD T1.3GPP 33.117-17.1.0 V.1.0.0. Section 4.2.3.4.1.1]

Note: The reference to 'Local accesses and 'Console' may not be applicable here for GVNP Models of Type 1&2

ITSAR Number: ITSAR111152403 Page 17 of 70

2.2.2 Authentication Support - External

Requirement:

If the 5G-EIR support external authentication mechanism such as AAA server (for authentication, authorization and accounting services), then the communication between 5G-EIR and the external authentication entity shall be protected using the authentication and related service protocols built strictly using the Secure cryptographic controls prescribed in Table 1 of the latest document "ITSAR for Cryptographic Controls" only.

2.2.3 Protection against brute force and dictionary attacks

Requirement:

A protection against brute force and dictionary attacks that hinder authentication attribute (i.e., password) guessing shall be implemented in 5G-EIR.

Brute force and dictionary attacks aim to use automated guessing to ascertain authentication attribute for user and machine accounts.

Various measures or a combination of the following measures can be taken to prevent this:

- a) Using the timer delay (this delay could be the same or increased depending the operator's policy for each attempt) for each newly entered password input following an incorrect entry ("tar pit").
- b) Blocking an account following a specified number of incorrect attempts. However, it has to be taken into account that this solution needs a process for unlocking and an attacker can force this to deactivate accounts and make them unusable.
- c) Using an authentication attribute blacklist to prevent vulnerable passwords.
- d) Using Completely Automated Public Turing test to tell Computers and Humans Apart (CAPTCHA) to prevent automated attempts (often used for Web applications).

In order to achieve higher security, two or more of the measures indicated above shall be mandatorily supported by 5G-EIR. An exception to this requirement is machine accounts.

[Ref [3]: TSDSI STD T1.3GPP 33.117-17.1.0 V.1.0.0. Section 4.2.3.4.3.3]

2.2.4 Enforce Strong Password

Requirement:

a) The configuration setting shall be such that 5G-EIR shall only accept passwords that comply with the following complexity criteria:

ITSAR Number: ITSAR111152403 Page 18 of 70

- i) Absolute minimum length of 8 characters (shorter lengths shall be rejected by the 5G-EIR). It shall not be possible setting this absolute minimum length to a lower value by configuration.
 - ii) Password shall mandatorily comprise all the following four categories of characters:
- 1. at least 1 uppercase character (A-Z)
- 2. at least 1 lowercase character (a-z)
- 3. at least 1 digit (0-9)
- 4. at least 1 special character (e.g. @;!\$.)
- b) The minimum length of characters in the passwords and the set of allowable special characters shall be configurable by the operator. The special characters may be categorized in sets according to their Unicode category.
- c) If a central system is used for user authentication password policy, then additional assurance shall be provided that the central system enforces the same password complexity rules as laid down for the local system in this sub-clause.
- d) If a central system is not used for user authentication, the assurance on password complexity rules shall be performed on the 5G-EIR.
- e) When a user is changing a password or entering a new password, 5G-EIR /central system checks and ensures that it meets the password requirements. Above requirements shall be applicable for all passwords used (e.g., application-level, OS-level, etc.).

Password shall not be stored in clear text in the system; passwords shall be salted and hashed.

[Ref [3]: TSDSI STD T1.3GPP 33.117-17.1.0 V.1.0.0. Section 4.2.3.4.3.1]

2.2.5 Inactive Session timeout

Requirement:

An OAM user interactive session shall be terminated automatically after a specified period of inactivity. It shall be possible to configure an inactivity time-out period.

5G-EIR shall monitor inactive sessions of administrative login users and initiate session locking mechanism based on pre-configured timers. Unlocking the session shall be permissible only by user authentication. If the inactivity period further continues for a defined period, session /user ID time out must occur after this inactivity.

Reauthentication of the OAM user shall be repeated following any period of inactivity lasting 15 minutes or longer.

[Ref [3]: TSDSI STD T1.3GPP 33.117-17.1.0 V.1.0.0. Section 4.2.3.5.2]

2.2.6 Password Changes

ITSAR Number: ITSAR111152403 Page 19 of 70

Requirement:

If a password is used as an authentication attribute, then the system shall offer a function that enables a user to change his password at any time. When an external centralized system for user authentication is used, it shall be possible to implement this function on this system.

Password change shall be enforced after initial login (after successful authentication).

5G-EIR shall enforce password change based on password management policy. In particular, the system shall enforce password expiry.

5G-EIR shall support a configurable period for expiry of passwords. Previously used passwords shall not be allowed up to a certain number (Password History). The number of disallowed previously used passwords shall be:

- a) Configurable;
- b) Greater than 0;
- c) And its minimum value shall be 3. This means that the 5G-EIR shall store at least the three previously set passwords. The maximum number of passwords that the 5G-EIR can store for each user is up to the manufacturer.

When a password is about to expire, a password expiry notification shall be provided to the user.

Above requirements shall be applicable for all passwords used (e.g., application-level, OS level, etc.). An exception to this requirement is machine accounts.

5G-EIR to have an in-built mechanism to support this requirement.

If a central system is used for user authentication password policy, then additional assurance shall be provided that the central system enforces the same password change policies as laid down for the local system in this subclause. And if a central system is not used for user authentication, the assurance on password changes rules shall be performed on the 5G-EIR.

The minimum password age shall be set as one day i.e., recycling or flipping of passwords to immediate return to favorite password is not possible.

The password shall be changed (need not be automatic) based on key events including, not limited to

- Indication of compromise (IoC)
- Change of user roles
- When a user leaves the organization

[Ref [3]: TSDSI STD T1.3GPP 33.117-17.1.0 V.1.0.0. Section 4.2.3.4.3.2]

[Ref [22]: CIS Password Policy guide]

ITSAR Number: ITSAR111152403 Page 20 of 70

2.2.7 Protected Authentication feedback

The Authentication attribute shall not be displayed in such a way that it could be seen and misused by a casual local observer. Typically, the individual characters of the password are replaced by a character such as "*".

This requirement shall be applicable for all passwords used (e.g., application-level, OS-level, etc.). An exception to this requirement is machine accounts.

[Ref [3]: TSDSI STD T1.3GPP 33.117-17.1.0 V.1.0.0. Section 4.2.3.4.3.4]

2.2.8 Removal of predefined or default authentication attributes

Requirement:

Predefined or default authentication attributes shall be deleted or disabled.

Normally, authentication attributes such as password or cryptographic keys will be preconfigured from producer, Original Equipment Manufacturer (OEM) or developer of a system. Such authentication attributes shall be changed by automatically forcing a user to change it on 1st time login to the system or the OEM provides instructions on how to manually change it.

[Ref [3]: TSDSI STD T1.3GPP 33.117-17.1.0 V.1.0.0. Section 4.2.3.4.2.3]

2.2.9 Logout function

Requirement:

The system shall have a function that allows a signed-in user to logout at any time. All processes under the logged-in user ID shall be terminated on logout. 5G-EIR shall be able to continue to operate without interactive sessions.

Only for debugging purposes, processes under a logged-in user ID may be allowed to continue to run after detaching the interactive session.

[Ref [3]: TSDSI STD T1.3GPP 33.117-17.1.0 V.1.0.0. Section 4.2.3.5.1]

2.2.10 Policy regarding consecutive failed login attempts

Requirement Description:

a) The maximum permissible number of consecutive failed user account login attempts shall be configurable by the operator. The definition of the default value set at manufacturing time for maximum number of failed user account login attempts shall be less than or equal to 8, typically 5. After the maximum permissible number of consecutive

ITSAR Number: ITSAR111152403 Page 21 of 70

failed user account login attempts is exceeded by a user, there shall be a block delay in allowing the user to attempt login again. This block delay and the capability to set a period of the block delay, e.g., double the delay, or 5 minutes delay, or 10 minutes delay, after each login failure should be configurable by the operator. The default value set at manufacturing time for this delay shall be greater than or equal to 5 sec.

b) If supported, infinite (permanent) locking of an account that has exceeded the maximum permissible number of consecutive failed user account login attempts shall also be possible via configuration, with the exception of administrative accounts which shall get only temporarily locked.

[Ref [3]: TSDSI STD T1.3GPP 33.117-17.1.0 V.1.0.0. Section 4.2.3.4.5]

2.2.11 Suspend accounts on non-use

Requirement:

It shall be possible for the system to automatically suspend an account after 'X' days without a valid login.

Note: X may be specified by operator. It can be implemented centrally also.

[Ref [22]: CIS Password Policy Guide]

Section 2.3: Software Security

2.3.1 Secure Update

Requirement:

- i) Software package integrity shall be validated during software update stage.
- ii) 5G-EIR shall support software package integrity validation via cryptographic means, e.g., digital signature using Secure cryptographic controls prescribed in Table 1 of the latest document "ITSAR for Cryptographic Controls" only. To this end, 5G-EIR has a list of public keys or certificates of authorized software sources, and uses the keys to verify that the software update is originated from only these sources.
- iii) Tampered software shall not be executed or installed if integrity check fails.
- iv) A security mechanism is required to guarantee that only authorized individuals can initiate and deploy a software update, and modify the list mentioned in (b) above.

Note: Code signing (valid and not time expired) is also allowed as an option in (b) above.

[Ref [3]: TSDSI STD T1.3GPP 33.117-17.1.0 V.1.0.0. Section 4.2.3.3.5]

ITSAR Number: ITSAR111152403 Page 22 of 70

2.3.2 Secure Upgrade

Requirement:

- i) Software package integrity shall be validated during software upgrade stage.
- ii) 5G-EIR shall support software package integrity validation via cryptographic means, e.g., digital signature using Secure cryptographic controls prescribed in Table 1 of the latest document "ITSAR for Cryptographic Controls" only. To this end, 5G-EIR has a list of public keys or certificates of authorized software sources, and uses the keys to verify that the software upgrade originated from only these sources.
- iii) Tampered software shall not be executed or installed if integrity check fails.
- iv) A security mechanism is required to guarantee that only authorized individuals can initiate and deploy a software upgrade, and modify the list mentioned in (b) above.

Note: Code signing (valid and not time expired) is also allowed as an option in (b) above.

[Ref [3]: TSDSI STD T1.3GPP 33.117-17.1.0 V.1.0.0. Section 4.2.3.3.5]

2.3.3 Source code security assurance

Requirement:

- a) OEM shall follow best security practices including secure coding for software development. Source code shall be made available either at Telecom Security Testing Laboratory (TSTL) premises or at the mutually agreed location for source code review by the designated TSTL. It may be supported by furnishing the Software Test Document (STD).
- b) Also, OEM shall submit the undertaking as below:
 - i) Industry standard best practices of secure coding have been followed during the entire software development life cycle of the 5G-EIR software which includes OEM developed code, third party software and opensource code libraries used/embedded in the 5G-EIR.
 - 5G-EIR software shall be free from Common Weakness Enumeration (CWE) top 25, Open Worldwide Application Security Project (OWASP) top 10 security vulnerabilities and OWASP top 10 API Security vulnerabilities as on the date of latest release of product or three months prior to the date of offer of product for testing, whichever is latest. For security weaknesses, vulnerabilities identified or discovered during the interim period, OEM shall give mitigation plan.

ITSAR Number: ITSAR111152403 Page 23 of 70

iii) The binaries for 5G-EIR and upgrades/updates thereafter generated from the source code are free from all known security vulnerabilities stated in bullet (ii) above.

[Ref [7]: https://cwe.mitre.org/top25/archive/2022/2022_cwe_top25.html]

[Ref [8]: https://owasp.org/www-project-top-ten/]

[Ref [9]: https://owasp.org/www-project-api-security/]

2.3.4 Known Malware and backdoor Check

Requirement:

OEM shall submit an undertaking stating that 5G-EIR is free from all known malware and backdoors as on the date of offer of 5G-EIR to designated TSTL for testing and shall submit their internal Malware Test Document (MTD) of the 5G-EIR to the designated TSTL.

2.3.5 No unused software

Requirement:

Software components or parts of software which are not needed for operation or functionality of the 5G-EIR shall not be present/configured.

Orphaned software components /packages shall not be present in 5G-EIR.

OEM shall provide the list of software that are necessary for 5G-EIR's operation. In addition, OEM shall furnish an undertaking as "5G-EIR does not contain software that is not used in the functionality of 5G-EIR."

[Ref [3]: TSDSI STD T1.3GPP 33.117-17.1.0 V.1.0.0. Section 4.3.2.3]

2.3.6 Unnecessary Services Removal

Requirement:

5G-EIR shall only run protocol handlers and services which are needed for its operation and which do not have any known security vulnerabilities. In particular, by default the following services shall be initially configured to be disabled on 5G-EIR by the vendor except if services are needed during deployment. In that case those services shall be disabled according to vendor's instructions after deployment is done. Disabled protocols may still need to be enabled for other reasons by the operators, e.g., remote diagnostics. 5G-EIR shall not support following services:

- 1) File Transfer Protocol (FTP)
- 2) Trivial File Transfer Protocol (TFTP)

ITSAR Number: ITSAR111152403 Page 24 of 70

- 3) Telnet
- 4) rlogin, Rate Control Protocol (RCP), Remote Shell Protocol (RSH)
- 5) HTTP
- 6) Simple Network Management Protocol (SNMP)v1 and v2
- 7) SSHv1
- 8) Transmission Control Protocol (TCP)/ User Datagram Protocol (UDP) Small Servers (Echo, Chargen, Discard and Daytime)
- 9) Finger
- 10)Bootstrap Protocol (BOOTP) server
- 11)Discovery protocols (Cisco Discovery Protocol (CDP), Link Layer Discovery Protocol (LLDP))
- 12) IP Identification Service (Identd)
- 13) Packet Assembler/Disassembler (PAD)
- 14) Maintenance Operations Protocol (MOP)

Any other protocols, services that are vulnerable are also to be permanently disabled.

Full documentation of required protocols and services (communication matrix) of the 5G-EIR and their purpose needs to be provided by the OEM as prerequisite for the test case.

[Ref [3]: TSDSI STD T1.3GPP 33.117-17.1.0 V.1.0.0. Section 4.3.2.1]

2.3.7 Restricting System Boot Source

Requirement:

The 5G-EIR can boot only from the memory devices intended for this purpose.

[Ref [3]: TSDSI STD T1.3GPP 33.117-17.1.0 V.1.0.0. Section- 4.2.3.3.2]

Note: This may not be applicable here for GVNP Models of Type 1& 2.

2.3.8 Secure Time Synchronization

Requirement:

5G-EIR shall establish secure communication channel through standard interface with the Network Time Protocol (NTP)/ Precision Time Protocol (PTP) server as per appropriate TEC ER (Essential Requirement) document.

5G-EIR shall establish secure communication channel strictly using Secure cryptographic controls prescribed in Table 1 of the latest document "ITSAR for Cryptographic Controls" with NTP/PTP server.

5G-EIR shall generate audit logs for all changes to time settings.

ITSAR Number: ITSAR111152403 Page 25 of 70

Note: RFC 8915 [10] which proposes Network Time Security (NTS) as an extension field for the NTP version 4 is also permitted.

2.3.9 Restricted reachability of services

Requirement:

The 5G-EIR shall restrict the reachability of services such that they can be reached only on interfaces meant for the purpose. On interfaces where services are active, the reachability should be limited to legitimate communication peers. This limitation shall be realized on the 5G-EIR itself (without measures (e.g., firewall at network side) according to the requirement detailed in section 2.7.1 Traffic Filtering.

Administrative services (e.g., SSH, Hyper Text Transfer Protocol Secure (HTTPS), Remote Desktop Protocol (RDP)) shall be restricted to interfaces in the management plane for separation of management traffic from user traffic.

[Ref [3]: TSDSI STD T1.3GPP 33.117-17.1.0 V.1.0.0. Section 4.3.2.2]

2.3.10 Self Testing

Requirement:

The 5G-EIR's cryptographic module shall perform power-up self-tests and conditional self-tests to ensure that the module is functioning properly. Power-up self-tests shall be performed when the cryptographic module is powered up during System bootup/restart. Conditional self-tests shall be performed when an applicable security function or operation is invoked (i.e., security functions for which self-tests are required). If a cryptographic module fails a self-test, the module shall enter an error state and output an error indicator via the status output interface. The cryptographic module shall not perform any cryptographic operations while in an error state.

Section 2.4: System Secure Execution Environment

2.4.1 No unused functions

Requirement:

Unused functions i.e., the software and hardware functions which are not needed for operation or functionality of the 5G-EIR shall be permanently deactivated. Permanently means that they shall not be reactivated again after 5G-EIR system's reboot. If unused functions of software cannot be deleted or uninstalled individually as required in clause "2.3.5 No unused software" of the present document, such functions shall be deactivated in the configuration of system permanently.

ITSAR Number: ITSAR111152403 Page 26 of 70

The list of hardware and software functions installed in the system shall match with the ones that have been mentioned and deemed necessary for the operation of the 5G-EIR.

EXAMPLE: A debugging function in software which can be used for troubleshooting shall not be activated during normal operation of the 5G-EIR network product.

[Ref [3]: TSDSI STD T1.3GPP 33.117-17.1.0 V.1.0.0. Section 4.3.2.4]

Note: The reference to hardware may not be applicable here for GVNP Models of Type 1& 2.

2.4.2 No unsupported components

Requirement:

OEM to ensure that the 5G-EIR shall not contain software and hardware components that are no longer supported by them or their 3rd Parties (e.g., vendor, producer or developer) including the opensource communities, such as components that have reached end-of-life or end-of-support. An undertaking in this regard shall be provided by OEM.

[Ref [3]: TSDSI STD T1.3GPP 33.117-17.1.0 V.1.0.0. Section 4.3.2.5]

Note: The reference to hardware may not be applicable here for GVNP Models of Type 1& 2.

2.4.3 Avoidance of Unspecified mode of Access

Requirement:

5G-EIR shall not contain any access mechanism which is unspecified or not declared.

An undertaking shall be given by the OEM as follows:

"The 5G-EIR does not contain any wireless, optical, magnetic or any other component that may be used as a covert channel."

Section 2.5: User Audit

2.5.1 Audit trail storage and protection

Requirement:

The security event log shall be access-controlled (file access rights) such that only privileged users have access to the log files.

[Ref [3]: TSDSI STD T1.3GPP 33.117-17.1.0 V.1.0.0. Section 4.2.3.6.3]

2.5.2 Audit Event Generation

Requirement:

ITSAR Number: ITSAR111152403 Page 27 of 70

5G-EIR shall log all important Security events with unique System Reference details as given in the Table below.

5G-EIR shall record within each audit record at least information pertaining to date and time of the event, type of event, subject identity, protocol, service or program used for access, source and destination IP addresses & ports and the outcome (success or failure) of the event.

Additional audit record information, depending on the audit event, shall also be provided as given in the Table below:

Sr. No.	Event Types (Mandatory or Optional)	Description	Event data to be logged
1.	Incorrect login	Records any user	Username
	attempts (Mandatory)	incorrect login attempts to 5G-EIR	Source (IP address) if remote access
			Outcome of event (Success or failure)
			Timestamp
2.	Administrator	Records any access	Username
	access (Mandatory) attempts to accounts that have system privileges.	that have system	Timestamp
			Length of session
			Outcome of event (Success or failure)
		Source (IP address) if remote access	
3.	Account administration (Mandatory) Records all account administration activity, i.e., configure, delete, copy, enable, and disable.	Administrator username	
		delete, copy, enable,	Administered account
			Activity performed (configure, delete, enable and disable)
		Outcome of event (Success or failure)	
			Timestamp

ITSAR Number: ITSAR111152403 Page 28 of 70

4.	Resource Usage (Mandatory)	<u> </u>	Value exceeded
	(Manadeory)		Value reached
		such as disk space, CPU load over a longer period have	(Here suitable threshold values shall be defined depending on the individual system.)
		exceeded their defined thresholds.	Outcome of event (Success or failure)
			Timestamp
5.	Configuration change	Changes to configuration of the	Change made
	(Mandatory)	5G-EIR	Timestamp
			Outcome of event (Success or failure)
			Username
6.	Reboot/shutdown /crash		Action performed (boot, reboot, shutdown, etc.)
	(Mandatory)		Username (for intentional actions)
			Outcome of event (Success or failure)
			Timestamp
7.	Interface status change	hange of interfaces on the	Interface name and type
	(Mandatory)		Status (shutdown, down, missing link, etc.)
			Outcome of event (Success or failure)
			Timestamp
8.	Change of group membership or		Administrator username
	_		Administered account

ITSAR Number: ITSAR111152403

	(Optional)		Activity performed (group added or removed)
			Outcome of event (Success or failure)
			Timestamp
9.	Resetting Passwords	Resetting of user account passwords by	Administrator username
	(Optional)	the Administrator	Administered account
			Activity performed (configure, delete, enable and disable)
			Outcome of event (Success or failure)
			Timestamp
10.	Services (Optional)	Starting and Stopping of Services (if applicable)	Service Identity
			Activity performed (start, stop, etc.)
			Timestamp
			Outcome of event (Success or failure)
11.	X.509 Certificate Validation	Unsuccessful attempt to validate a	Timestamp
	(Optional)	certificate	Reason for failure
			Subject identity
			Type of event
12.	Secure update (Optional)	Attempt to initiate manual update, initiation of update, completion of update	User identity
			Timestamp
			Outcome of event (Success or failure)

ITSAR Number: ITSAR111152403

			Activity performed
13.	Time change (Mandatory)	Change in time settings	Old value of time
			New value of time
			Timestamp
			Origin of attempt to change time (e.g. IP address)
			Subject identity
			Outcome of event (Success or failure)
			User identity
14.	14. Session unlocking /termination (Optional) Any attempts at unlocking of an interactive session, termination of a remote session locking mechanism, termination of an interactive session		User identity (wherever applicable)
		interactive session, termination of a	Timestamp
		Outcome of event (Success or failure)	
		Subject identity	
		Activity performed	
			Type of event
15.	Trusted Communication	Initiation, Termination and	Timestamp
	paths with IT Failure of trusted Communication paths	Initiator identity (as applicable)	
	Authentication Server, Audit Server, NTP	ver, Audit	Target identity (as applicable)
	Server, etc. and for authorised remote		User identity (in case of Remote administrator access)

ITSAR Number: ITSAR111152403

Page **31** of **70**

	administrators (Optional)		Type of event
			Outcome of event (Success or failure, as applicable)
16.	Audit data changes (Optional)	_	Timestamp
		audit data	Type of event (audit data deletion, audit data modification)
			Outcome of event (Success or failure)
			Subject identity
			User identity
			Origin of attempt to change time (e.g. IP address)
		Details of data deleted or modified	
17.	User Login and logoff (Mandatory)	ry) Identification and authentication mechanisms	User identity
			Origin of attempt (IP address)
			Outcome of event (Success or failure)
			Timestamp

[Ref [3]: TSDSI STD T1.3GPP 33.117-17.1.0 V.1.0.0. Section 4.2.3.6.1]

2.5.3 Secure Log Export

Requirement:

- a) 5G-EIR shall support (near real time) forwarding of security event logging data to an external system available in redundant configuration by push or pull mechanism through diverse links.
- b) Log functions should support secure uploading of log files to a central location or to a system external for 5G-EIR.

ITSAR Number: ITSAR111152403 Page 32 of 70

- c) 5G-EIR shall be able to store the generated audit data locally. The memory for this purpose shall be dimensioned to cater for the continuous storage of two days of audit data. OEM shall submit justification document for sufficiency of local storage requirement.
- d) Secure Log export shall comply with the secure cryptographic controls prescribed in Table 1 of the latest document "ITSAR for Cryptographic Controls" only.

[Ref [3]: TSDSI STD T1.3GPP 33.117-17.1.0 V.1.0.0. Section 4.2.3.6.2]

2.5.4 Logging access to personal data

Requirement:

In some cases, access to personal data in a clear text might be required. If such access is required, access to this data shall be logged, and the log shall contain who accessed what data without revealing personal data in clear text. When for practical purposes, such logging is not available, a coarser grain logging is allowed. In some cases, the personal data stored in the log files may allow the direct identification of a subscriber. In such cases, the revealed personal information may not expose the subscriber to any kind of privacy violation.

[Ref [3]: TSDSI STD T1.3GPP 33.117-17.1.0 V.1.0.0. Section 4.2.3.2.5]

Section 2.6: Data Protection

2.6.1 Cryptographic Based Secure Communication

Requirement:

5G-EIR shall communicate with the connected entities strictly using the secure cryptographic controls prescribed in Table 1 of the latest document "ITSAR for Cryptographic Controls" only.

OEM shall submit to TSTL, the list of the connected entities with 5G-EIR and the method of secure communication with each entity with details of interface, protocol stack implemented, configuration, detailed procedure of establishing communication with each entity and any other details required for verifying this requirement.

2.6.2 Cryptographic Module Security Assurance

Requirement:

Cryptographic module embedded inside the 5G-EIR (in the form of hardware, software or firmware) that provides all the necessary security services such as authentication, integrity and confidentiality is designed and implemented in compliance with FIPS 140-2 or later as prescribed by NIST standards.

ITSAR Number: ITSAR111152403 Page 33 of 70

Till further instructions, this clause will be considered 'complied' by submission of an undertaking by the OEM in specified format along with self-certified test reports.

An undertaking is to be submitted by the OEM mentioning that "Cryptographic module embedded inside the 5G-EIR (in the form of hardware, software or firmware) that provides all the necessary security services such as authentication, integrity and confidentiality is designed and implemented in compliance with FIPS 140-2 or later as prescribed by NIST standards."

[Ref [18]: ENISA Recommendation "Standardization in support of the cybersecurity certification", Dec 2019]

[Ref [11]: https://nvlpubs.nist.gov/nistpubs/FIPS/NIST.FIPS.140-2.pdf]

2.6.3 Cryptographic Algorithms implementation Security Assurance

Requirement:

Cryptographic algorithm implemented inside the Crypto module shall be in compliance with the respective latest FIPS standards (for the specific crypto algorithm).

Till further instructions, this clause will be considered 'complied' by submission of an undertaking by the OEM in specified format along with self-certified test reports.

An undertaking is to be submitted by the OEM mentioning that "Cryptographic algorithms implemented inside the Crypto module of 5G-EIR is in compliance with the respective latest FIPS standards (for the specific crypto algorithm embedded inside the 5G-EIR)."

2.6.4 Protecting data and information - Confidential System Internal Data Requirements

Requirement:

a) When 5G-EIR is in normal operational mode (i.e., not in maintenance mode) there shall be no system function that reveals confidential system internal data in the clear text to users and administrators.

Such functions could be, for example, local or remote OAM CLI or GUI, logging messages, alarms, configuration file exports etc. Confidential system internal data contains authentication data (i.e., PINs, cryptographic keys, passwords, cookies) as well as system internal data that is not required for systems administration.

b) Access to maintenance mode shall be restricted only to authorized privileged user.

[Ref [3]: TSDSI STD T1.3GPP 33.117-17.1.0 V.1.0.0. Section 4.2.3.2.2.]

ITSAR Number: ITSAR111152403 Page 34 of 70

2.6.5 Protecting Data and Information in Storage

Requirement:

- a) For sensitive data (persistent or temporary) in storage, read access rights shall be restricted. Sensitive files of 5G-EIR system that are needed for the functionality shall be protected against manipulation strictly using the Secure cryptographic controls prescribed in Table 1 of the latest document "ITSAR for Cryptographic Controls" with appropriate non-repudiation controls.
- b) In addition, the following rules apply for:
 - i) Systems that need access to identification and authentication data in the clear/readable form e.g., in order to perform an activity/operation. Such systems shall not store this data in the clear/readable form, but scramble or encrypt it by implementation-specific means.
 - ii) Systems that do not need access to sensitive data (e.g., user passwords) in the clear. Such systems shall hash this sensitive data strictly using the cryptographic controls prescribed in Table 1 of the latest document "ITSAR for Cryptographic Controls" only.
 - iii) Stored files in the 5G-EIR: Shall be protected against manipulation strictly using Secure cryptographic controls prescribed in Table 1 of the latest document "ITSAR for Cryptographic Controls" only.

[Ref [3]: TSDSI STD T1.3GPP 33.117-17.1.0 V.1.0.0. Section 4.2.3.2.3]

2.6.6 Protection against Copy of Data

Requirement:

- a) Without authentication & authorization and except for specified purposes, 5G-EIR shall not create a copy of data in use or data in transit.
- b) Protective measures should exist against use of available system functions / software residing in 5G-EIR to create copy of control plane and user plane data for illegal transmission.

2.6.7 Protection against Data Exfiltration - Overt Channel

Requirement:

a) 5G-EIR shall have mechanisms to prevent data exfiltration attacks for theft of control plane and user plane data in use and data in transit.

ITSAR Number: ITSAR111152403 Page 35 of 70

- b) Establishment of outbound overt channels such as, HTTPS, Instant Messaging (IM), Peerto-peer (P2P), Email etc. are to be forbidden if they are auto-initiated by / auto-originated from the 5G-EIR.
- c) Session logs shall be generated for establishment of any session initiated by either user or 5G-EIR.

2.6.8 Protection against Data Exfiltration - Covert Channel

Requirement:

- a) 5G-EIR shall have mechanisms to prevent data exfiltration attacks for theft of control plane and user plane data in use and data in transit (within its boundary).
- b) Establishment of outbound covert channels and tunnels such as Domain Name System (DNS) Tunnel, HTTPS Tunnel, Internet Control Message Protocol (ICMP) Tunnel, Transport Layer Security (TLS), Secure Sockets Layer (SSL), SSH, Internet Protocol Security (IPsec), Virtual Private Network (VPN), Real-time Transfer Protocol (RTP) Encapsulation etc. are to be forbidden if they are auto-initiated by / auto-originated from the 5G-EIR.
- c) Session logs shall be generated for establishment of any session initiated by either user or 5G-EIR system.

2.6.9 System robustness against unexpected input Requirement:

During transmission of data to a system it is necessary to validate input to 5G-EIR before processing. This includes all data which is sent to the system. Examples of this are user input, inputs from 5G-EIR' consumers – AMF and UDM, values in arrays and content in protocols. The following typical implementation error shall be avoided:

- a) No validation on the lengths of transferred data
- b) Incorrect assumptions about data formats
- c) No validation that received data complies with the specification
- d) Insufficient handling of protocol errors in received data
- e) Insufficient restriction on recursion when parsing complex data formats
- f) White listing or escaping for inputs outside the values margin

[Ref [3]: TSDSI STD T1.3GPP 33.117-17.1.0 V1.1.0. section 4.2.3.3.4]

2.6.10 Security of backup data

Requirement:

ITSAR Number: ITSAR111152403 Page 36 of 70

5G-EIR shall support mechanisms for taking backup of sensitive data, configuration and log files. An effective back up strategy shall be in place and documented.

[Ref [20]: "Security Guidance for 5G Cloud Infrastructure Part III: Data Protection" by NSA & CISA]

2.6.11 Secure deletion of sensitive data

Requirement:

5G-EIR shall support secure deletion of sensitive data by authorized users in such a manner that it cannot be recovered through any forensic means.

Section 2.7: Network Services

2.7.1 Traffic Filtering - Network Level Requirement

Requirement:

5G-EIR shall provide a mechanism to filter incoming traffic on any interface. (Refer to RFC 3871)

In particular the 5G-EIR shall provide a mechanism:

- a) To filter incoming traffic on any interface at Network Layer and Transport Layer of the stack ISO/Open Systems Interconnection (OSI).
- b) To allow specified actions to be taken when a filter rule matches. In particular at least the following actions should be supported:
 - a) Discard/Drop: the matching message is discarded; no subsequent rules are applied and no answer is sent back.
 - b) Accept: the matching message is accepted.
 - c) Account: the matching message is accounted for i.e., a counter for the rule is incremented. This action can be combined with the previous ones. This feature is useful to monitor traffic before its blocking.
- c) To enable/disable for each rule the logging for Dropped packets, i.e., details on messages matching the rule for troubleshooting.
- d) To filter on the basis of the value(s) of source IP, destination IP and port addresses of protocol header.
- e) To reset the accounting.

ITSAR Number: ITSAR111152403 Page 37 of 70

f) The 5G-EIR shall provide a mechanism to disable/enable each defined rule.

[Ref [3]: TSDSI STD T1.3GPP 33.117-17.1.0 V.1.0.0. Section 4.2.6.2.1]

[Ref [14]: RFC 3871 - Operational Security Requirements for Large Internet Service Provider (ISP) IP Network Infrastructure]

2.7.2 Traffic Separation

Requirement:

The 5G-EIR shall support the physical or logical separation of traffic belonging to different network domains. For example, OAM traffic and control plane traffic belong to different network domains. Refer to RFC 3871 for further information.

[Ref [3]: TSDSI STD T1.3GPP 33.117-17.1.0 V.1.0.0. section 4.3.5.1]

[Ref [14]: RFC 3871 - Operational Security Requirements for Large Internet Service Provider (ISP) IP Network Infrastructure]

2.7.3 Traffic Protection - Anti-Spoofing

Requirement:

5G-EIR shall not process IP Packets if their source address is not reachable via the incoming interface. Implementation example: Use of "Reverse Path Filter" (RPF) provides this function.

[Ref [3]: TSDSI STD T1.3GPP 33.117-17.1.0 V.1.0.0. section 4.3.3.1.1]

Section 2.8: Attack Prevention Mechanism

2.8.1 Network Level and application - level DDoS

Requirement:

5G-EIR shall have protection mechanism against Network level and Application-level Distributed Denial of Service (DDoS) attacks.

5G-EIR shall provide security measures to deal with overload situations which may occur as result of a denial-of-service attack or during periods of increased traffic. In particular, partial or complete impairment of system availability shall be avoided.

Potential protective measures may include:

a) Restricting of available RAM per application

ITSAR Number: ITSAR111152403 Page 38 of 70

- b) Restricting of maximum sessions for a Web application
- c) Defining the maximum size of a dataset
- d) Restricting Central Processing Unit (CPU) resources per process
- e) Prioritizing processes
- f) Limiting of amount or size of transactions of a user or from an IP address in a specific time range
- g) Limiting of amount or size of transactions to an IP address/Port Address in a specific time range

[Ref [3]: TSDSI STD T1.3GPP 33.117-17.1.0 V.1.0.0. Section 4.2.3.3.1]

2.8.2 Excessive Overload Protection

Requirement:

5G-EIR shall act in a predictable way if an overload situation cannot be prevented. 5G-EIR shall be built in such a way that it can react to an overload situation in a controlled way.

However, it is possible that a situation happens where the security measures are no longer sufficient. In such cases it shall be ensured that 5G-EIR cannot reach an undefined and thus potentially insecure, state. In an extreme case this means that a controlled system shutdown is preferable to uncontrolled failure of the security functions and thus loss of system protection.

OEM shall provide a technical description of the 5G-EIR' Overload Control mechanisms. (especially whether these mechanisms rely on cooperation of other network elements e.g.,RAN).

[Ref [3]: TSDSI STD T1.3GPP 33.117-17.1.0 V.1.0.0. Section 4.2.3.3.3]

2.8.3 Interface robustness requirements

Requirement:

5G-EIR shall not be affected in its availability or robustness by incoming packets from other network elements that are manipulated or differing the norm. This means that appropriate packets shall be detected as invalid and be discarded. The process shall not be affecting the performance of the 5G-EIR. This robustness shall be just as effective for a great mass of invalid packets as for individual or a small number of packets.

Examples of such packets are:

- a) Mass-produced TCP packets with a set Synchronize (SYN) flag to produce half-open TCP connections (SYN flooding attack).
- b) Packets with the same IP sender address and IP recipient address (Land attack).
- c) Mass-produced ICMP packets with the broadcast address of a network as target address (Smurf attack).
- d) Fragmented IP packets with overlapping offset fields (Teardrop attack).

ITSAR Number: ITSAR111152403 Page 39 of 70

- e) ICMP packets that are larger than the maximum permitted size (65,535 Bytes) of IPv4 packets (Ping-of-death attack).
- f) Uncorrelated reply packets (i.e., packets which cannot be correlated to any request).

[Ref [3]: TSDSI STD T1.3GPP 33.117-17.1.0 V.1.0.0. section 4.2.6.2.2]

Note: This clause may not be applicable for GVNP Type 1

Section 2.9: Vulnerability Testing Requirements

2.9.1 Fuzzing - Network and Application Level

Requirement:

It shall be ensured that externally reachable services of 5G-EIR are reasonably robust when receiving unexpected input.

[Ref [3]: TSDSI STD T1.3GPP 33.117-17.1.0 V1.1.0. section 4.4.4]

2.9.2 Port Scanning

Requirement:

It shall be ensured that on all network interfaces of 5G-EIR, only documented ports on the transport layer respond to requests from outside the system.

[Ref [3]: TSDSI STD T1.3GPP 33.117-17.1.0 V.1.0.0. section 4.4.2]

2.9.3 Vulnerability Scanning

Requirement:

The purpose of vulnerability scanning is to ensure that there are no known vulnerabilities (or that relevant vulnerabilities are identified and remediation plans in place to mitigate them) on the Network Product, both in the OS and in the applications installed, that can be detected by means of automatic testing tools via the Internet Protocol enabled network interfaces.

The vulnerabilities found during the Vulnerability Scanning/Assessment process shall be remediated as below. For other than critical vulnerabilities, OEM shall provide a remediation plan.

Sr. No CVSS	Score Severity	Remediation
-------------	----------------	-------------

ITSAR Number: ITSAR111152403 Page 40 of 70

1	9.0 - 10.0	Critical	To be patched immediately	
2	7.0 - 8.9	High	To be patched within a month	
3	4.0 - 6.9	Medium	To be patched within three months	
4	0.1 - 3.9	Low	To be patched within a year	

Zero-day vulnerabilities shall be remediated immediately or as soon as possible.

[Ref [3]: TSDSI STD T1.3GPP 33.117-17.1.0 V.1.0.0. section 4.4.3]

[Ref [12]: https://nvd.nist.gov/vuln-metrics/cvss]

[Ref [23]: GSMA NG 133 Cloud Infrastructure Reference Architecture]

Section 2.10: Operating Systems

2.10.1 Growing Content Handling

Requirement:

- a) Growing or dynamic content shall not influence system functions.
- b) A file system that reaches its maximum capacity shall lead to an event getting logged with appropriate message parameters and shall not stop 5G-EIR from operating properly. Therefore, countermeasures shall be taken to ensure that this scenario is avoided. The countermeasures are usage of dedicated filesystems, separated from main system functions, or quotas, or at least a file system monitoring.

[Ref [3]: TSDSI STD T1.3GPP 33.117-17.1.0 V.1.0.0. Section 4.2.4.1.1.1]

2.10.2 Handling of ICMP

Requirement:

Processing of ICMP version 4 (ICMPv4) and ICMP version 6 (ICMPv6) packets which are not required for operation shall be disabled on the 5G-EIR.

In particular, there are certain types of ICMP4 and ICMPv6 that are not used in most networks, but represent a risk.

ICMP message types which on receipt lead to responses or to configuration changes are not mentioned in this requirement, but they may be necessary to support relevant and specified networking features. Those must be documented.

ITSAR Number: ITSAR111152403 Page 41 of 70

Certain ICMP types are generally permitted and do not need to be specifically documented. Those are marked as "Permitted" in the table below.

5G-EIR shall not send certain ICMP types by default but it may support the option to enable utilization of these types (e.g., for debugging) which are marked as "Optional" in below table:

Type (IPv4)	Type (IPv6)	Description	Send	Respond to
0	128	Echo Reply Optional (i.e. as automatic reply to "Echo Request")		N/A
3	1	Destination Unreachable		
8	129	Echo Request Permitted		Optional
11	3	Time Exceeded	Optional	N/A
12	4	Parameter Problem	Permitted	N/A
N/A	2	Packet Too Big	Permitted	N/A
N/A	135	Neighbor Solicitation	Permitted	Permitted
N/A	136	Neighbor Advertisement	Permitted	N/A

5G-EIR shall not respond to, or process (i.e., do changes to configuration) under any circumstances certain ICMP message types as marked in the below table.

ITSAR Number: ITSAR111152403 Page 42 of 70

Type (IPv4)	Type (IPv6)	Description	Send	Respond to	Process (i.e., do changes to configuration)
5	137	Redirect	N/A	N/A	Not Permitted
13	N/A	Timestamp	N/A	Not Permitted	N/A
14	N/A	Timestamp Reply	Not Permitted (i.e., as automatic reply to "Timestamp")	N/A	N/A
N/A	133	Router Solicitation	N/A	Not Permitted	Not Permitted
N/A	134	Router Advertisemen t	N/A	N/A	Not Permitted

[Ref [3]: TSDSI STD T1.3GPP 33.117-17.1.0 V.1.0.0. Section 4.2.4.1.1.2.]

2.10.3 Authenticated Privilege Escalation only

Requirement:

5G-EIR shall not support a privilege escalation method in interactive sessions (both CLI and GUI) which allows a user to gain administrator/root privileges from another user account without re-authentication.

[Ref [3]: TSDSI STD T1.3GPP 33.117-17.1.0 V.1.0.0. Section 4.2.4.1.2.1]

2.10.4 System account identification

Requirement:

ITSAR Number: ITSAR111152403 Page 43 of 70

Each system user_account in 5G-EIR shall have a unique User ID (UID) with appropriate non-repudiation controls.

[Ref [3]: TSDSI STD T1.3GPP 33.117-17.1.0 V.1.0.0. Section 4.2.4.2.2]

2.10.5 OS Hardening - Minimized kernel network functions

Requirement:

Kernel-based network functions not needed for the operation of the network element shall be deactivated. In particular, the following ones shall be disabled by default:

- a) IP Packet Forwarding between different interfaces of the network product.
- b) Proxy Address Resolution Protocol (ARP) (to prevent resource exhaustion attack and man-in-the-middle attacks)
- c) Directed broadcast (to prevent attacks like Smurf, Denial of Service etc.,)
- d) IPv4 Multicast handling. In particular all packets with IP source or destination address belonging to the multicast IP ranges (224.0.0.0 through 239.255.255.255) shall be discarded by default and multicast route caching and forwarding shall be disabled to prevent smurf and fraggle attacks. A configuration option shall be available to enable the IPv4 multicast handling if required.
- e) Gratuitous ARP messages (to prevent ARP Cache Poisoning attacks)

[Ref [3]: TSDSI STD T1.3GPP 33.117-17.1.0 V.1.0.0. Section - 4.3.3.1.2]

Note: This clause may not be applicable for GVNP Type 1.

2.10.6 No automatic launch of removable media

Requirement:

5G-EIR shall not automatically launch any application when a removable media device such as Compact Disk (CD)-, Digital Versatile Disk (DVD)-, Universal Serial Bus (USB)-Sticks or USB-Storage drive is connected. If the operating system supports an automatic launch, it shall be deactivated unless it is required to support availability requirements.

[Ref [3]: TSDSI STD T1.3GPP 33.117-17.1.0 V.1.0.0. Section - 4.3.3.1.3]

Note: This clause may not be applicable for GVNP Type 1 and 2.

2.10.7 Protection from buffer overflows

Requirement:

5G-EIR shall support mechanisms for buffer overflow protection. Documentation which describes these buffer overflow mechanisms and also how to check that they have been enabled and/or implemented shall be provided by OEM.

ITSAR Number: ITSAR111152403 Page 44 of 70

2.10.8 External file system mount restrictions

Requirement:

If normal users are allowed to mount external file systems (attached locally or via the network), OS-level restrictions shall be set properly in 5G-EIR in order to prevent privilege escalation or extended access permissions due to the contents of the mounted file systems. OS-level restrictions shall apply to normal users against mount / use of removable media devices (e.g., USB drive, CD ROM etc.) for data transfer.

[Ref [3]: TSDSI STD T1.3GPP 33.117-17.1.0 V.1.0.0. Section - 4.3.3.1.6]

Note: This clause may not be applicable for GVNP Type 1 and 2.

2.10.9 File-system Authorization privileges

Requirement:

5G-EIR shall be designed to ensure that only users that are authorized to modify files, data, directories or file systems have the necessary privileges to do so.

[Ref [3]: TSDSI STD T1.3GPP 33.117-17.1.0 V.1.0.0. Section - 4.3.2.7]

2.10.10 SYN Flood Prevention

Requirement:

5G-EIR shall support a mechanism to prevent Syn Flood attacks. This feature shall be enabled by default.

[Ref [3]: TSDSI STD T1.3GPP 33.117-17.1.0 V.1.0.0. Section - 4.3.3.1.4]

2.10.11 Handling of IP options and extensions

Requirement:

IP packets with unnecessary options or extension headers shall not be processed. IP options and extension headers (e.g., source routing) are only required in exceptional cases. So, all packets with enabled IP options or extension headers shall be filtered.

[Ref [3]: TSDSI STD T1.3GPP 33.117-17.1.0 V.1.0.0. Section - 4.2.4.1.1.3]

2.10.12 Restrictions on running Scripts / Batch-processes

Requirement:

ITSAR Number: ITSAR111152403 Page 45 of 70

Scheduled tasks for carrying out the activities such as taking the backups, monitoring disk space and system maintenance activities shall be executed by the privileged user such as administrator only. Similarly, 5G-EIR shall have feature to restrict Scripts / Batch-processes / Macros usage among various users. It shall be possible to administratively configure scheduled tasks usage i.e., Cron-Job usage (permit / deny) among various users like Normal users, privileged users.

2.10.13 Restrictions on Soft-Restart

Requirement:

5G-EIR shall restrict software-based system restart options usage among various users. The software reset / restart either through command or use of key-combinations like CTRL+ALT+DEL is not available to normal users for prevention of unintended / malicious trigger of system reset / restart.

Note: Hardware based restart may not be applicable for GVNP Type 1 and 2.

Section 2.11: Web Servers

This entire section of the security requirements is applicable if the 5G-EIR supports web management interface.

2.11.1 HTTPS

Requirement:

The communication between 5G-EIR Web client and 5G-EIR Web server shall be protected strictly using the Secure cryptographic controls prescribed in Table 1 of the latest document "ITSAR for Cryptographic Controls" only.

[Ref [3]: TSDSI STD T1.3GPP 33.117-17.1.0 V.1.0.0. section 4.2.5.1]

2.11.2 Webserver logging

Requirement:

Access to the webserver (for both successful as well as failed attempts) shall be logged by 5G-EIR.

The web server log shall contain the following information:

- a) Access timestamp
- b) Source (IP address)
- c) Account (if known)
- d) Attempted login name (if the associated account does not exist)
- e) Relevant fields in http request. The Uniform Resource Locator (URL) should be included whenever possible.

ITSAR Number: ITSAR111152403 Page 46 of 70

f) Status code of web server response

[Ref [3]: TSDSI STD T1.3GPP 33.117-17.1.0 V.1.0.0. section 4.2.5.2]

2.11.3 HTTPS input validation

Requirement:

5G-EIR web server shall have a mechanism in place to ensure that web application inputs are not vulnerable to command injection or cross-site scripting attacks.

5G-EIR web server shall validate, filter, escape, and encode user-controllable input before it is placed in output that is used as a web page that is served to other users.

[Ref [3]: TSDSI STD T1.3GPP 33.117-17.1.0 V.1.0.0. section 4.2.5.4]

2.11.4 No system privileges

Requirement:

No 5G-EIR web server processes shall run with system privileges. If a process is started by a user with system privileges, execution shall be transferred to a different user without system privileges after the start.

[Ref [3]: TSDSI STD T1.3GPP 33.117-17.1.0 V.1.0.0. section 4.3.4.2]

2.11.5 No unused HTTPS methods

Requirement:

HTTPS methods that are not required for 5G-EIR operation shall be deactivated.

[Ref [3]: TSDSI STD T1.3GPP 33.117-17.1.0 V.1.0.0. section 4.3.4.3]

2.11.6 No unused add-ons

Requirement:

All optional add-ons and components of the web server shall be deactivated if they are not required for 5G-EIR operation.

In particular, Common Gateway Interface (CGI) or other scripting components, Server Side Includes (SSI), and Web based Distributed Authoring and Versioning (WebDAV) shall be deactivated if they are not required.

[Ref [3]: TSDSI STD T1.3GPP 33.117-17.1.0 V.1.0.0. section 4.3.4.4]

ITSAR Number: ITSAR111152403 Page 47 of 70

2.11.7 No compiler, interpreter, or shell via CGI or other server-side scripting

Requirement:

If CGI or other scripting technology is used, the CGI directory or other corresponding scripting directory shall not include compilers or interpreters.

[Ref [3]: TSDSI STD T1.3GPP 33.117-17.1.0 V.1.0.0. section 4.3.4.5]

2.11.8 No CGI or other scripting for uploads

Requirement:

If CGI or other scripting technology is used, the associated CGI/script directory shall not be used for uploads.

[Ref [3]: TSDSI STD T1.3GPP 33.117-17.1.0 V.1.0.0. section 4.3.4.6]

2.11.9 No execution of system commands with SSI

Requirement:

If Server Side Includes (SSI) is active, the execution of system commands shall be deactivated.

[Ref [3]: TSDSI STD T1.3GPP 33.117-17.1.0 V.1.0.0. section 4.3.4.7]

2.11.10 Access rights for web server configuration

Requirement:

Access rights for 5G-EIR web server configuration files shall only be granted to the owner of the web server process or to a user with system privileges. Implementation example: Delete "read" and "write" access rights for "others." Only grant "write" access to the user who configures the web server.

[Ref [3]: TSDSI STD T1.3GPP 33.117-17.1.0 V.1.0.0. section 4.3.4.8]

2.11.11 No default content

Requirement:

Default content (examples, help files, documentation, aliases) that is provided with the standard installation of the 5G-EIR web server shall be removed.

[Ref [3]: TSDSI STD T1.3GPP 33.117-17.1.0 V.1.0.0. section 4.3.4.9]

ITSAR Number: ITSAR111152403 Page 48 of 70

2.11.12 No directory listings

Requirement:

Directory listings (indexing) / "Directory browsing" shall be deactivated.

[Ref [3]: TSDSI STD T1.3GPP 33.117-17.1.0 V.1.0.0. section 4.3.4.10]

2.11.13 Web server information in HTTPS headers

Requirement:

The HTTPS header shall not include information on the version of the 5G-EIR web server and the modules/add-ons used.

[Ref [3]: TSDSI STD T1.3GPP 33.117-17.1.0 V.1.0.0. section 4.3.4.11]

2.11.14 Web server information in error pages

Requirement:

User-defined error pages and Error messages shall not include version information and other internal information about the 5G-EIR web server and the modules/add-ons used. Error messages shall not include internal information such as internal server names, error codes, etc. Default error pages of the 5G-EIR web server shall be replaced by error pages defined by the OEM.

[Ref [3]: TSDSI STD T1.3GPP 33.117-17.1.0 V.1.0.0. section 4.3.4.12]

2.11.15 Minimized file type mappings

Requirement:

File type or script-mappings that are not required for 5G-EIR operation shall be deleted e.g., php, phtml, js, sh, csh, bin, exe, pl, vbe, vbs.

[Ref [3]: TSDSI STD T1.3GPP 33.117-17.1.0 V.1.0.0. section 4.3.4.13]

2.11.16 Restricted file access

Requirement:

Restrictive access rights shall be assigned to all files which are directly or indirectly reside in the 5G-EIR web server's document directory.

In particular, the 5G-EIR web server shall not be able to access files which are not meant to be delivered.

ITSAR Number: ITSAR111152403 Page 49 of 70

2.11.17 HTTP User sessions

Requirement:

To protect user sessions, 5G-EIR web server shall support the following session ID and session cookie requirements:

- a) The session ID shall uniquely identify the user and distinguish the session from all other active sessions.
- b) The session ID shall be unpredictable.
- c) The session ID shall not contain sensitive information in clear text (e.g., account number, social security, etc.).
- d) In addition to the Session Idle Timeout, 5G-EIR web server shall automatically terminate sessions after a configurable maximum lifetime. This maximum lifetime defines the maximum session span. When the maximum lifetime expires, the session shall be closed, the session ID shall be deleted and the user shall be forced to (re)authenticate in the web application and to establish a new session. The default value for this maximum lifetime shall be set to 8 hours.
- e) Session IDs shall be regenerated for each new session (e.g., each time a user logs in).
- f) The session ID shall not be reused or renewed in subsequent sessions.
- g) The 5G-EIR shall not use persistent cookies to manage sessions but only session cookies. This means that neither the "expire" nor the "max-age" attribute shall be set in the cookies.
- h) Where session cookies are used the attribute 'HttpOnly' shall be set to true.
- i) Where session cookies are used the 'domain' attribute shall be set to ensure that the cookie can only be sent to the specified domain.
- j) Where session cookies are used the 'path' attribute shall be set to ensure that the cookie can only be sent to the specified directory or sub-directory.
- k) The 5G-EIR shall not accept session identifiers from GET/POST variables.
- 1) The 5G-EIR shall be configured to only accept server generated session ID.

[Ref [3]: TEC TSDSI STD T1.3GPP 33.117-17.1.0 V.1.0.0. section 4.2.5.3]

Section 2.12: General SBA/SBI Aspects

This general baseline requirements are applicable to all Network Function (NF) within the 5G Core (5GC) utilizing Service-Based Interfaces (SBI), independent of a specific network product class.

2.12.1 No code execution or inclusion of external resources by JSON parsers

Requirement:

ITSAR Number: ITSAR111152403 Page 50 of 70

Parsers used by 5G-EIR shall not execute JavaScript or any other code contained in JavaScript Object Notation (JSON) objects received on Service Based Interfaces (SBI). Further, these parsers shall not include any resources external to the received JSON object itself, such as files from the 5G-EIR' filesystem or other resources loaded externally.

[Ref [3]: TSDSI STD T1.3GPP 33.117-17.1.0 V.1.0.0. Section - 4.3.6.2]

2.12.2 Validation of the unique key values in Information Elements (IEs)

Requirement:

For data structures where values are accessible using names (sometimes referred to as keys), e.g., a JSON object, the name shall be unique. The occurrence of the same name (or key) twice within such a structure shall be an error and the message shall be rejected.

[Ref [3]: TSDSI STD T1.3GPP 33.117-17.1.0 V.1.0.0. Section - 4.3.6.3]

2.12.3 Validation of the IEs limits

Requirement:

The valid format and range of values for each IE, when applicable, shall be defined unambiguously:

- a) For each message the number of leaf IEs shall not exceed 16000.
- b) The maximum size of the JSON body of any HTTP request shall not exceed 16 million bytes.
- c) The maximum nesting depth of leaves shall not exceed 32.

[Ref [3]: TSDSI STD T1.3GPP 33.117-17.1.0 V.1.0.0. Section - 4.3.6.4

Ref [38]: 3GPP TS 29.501 V 17.1.0, 5G System; Principles and Guidelines for Services Definition; Stage 3, Section-6.2.]

2.12.4 Protection at the transport layer

Requirement:

NF Service Request and Response procedure shall support mutual authentication between NF consumer and NF producer.

All network functions shall support TLS 1.2 and above. Network functions shall support both server-side and client-side certificates.

Authentication between network functions within one PLMN shall use one of the following methods:

ITSAR Number: ITSAR111152403 Page 51 of 70

a) If the PLMN uses protection at the transport layer, authentication provided by the transport layer protection solution shall be used for authentication between NFs.

[Ref [3]: TSDSI STD T1.3GPP 33.117-17.1.0 V.1.0.0. Section 4.2.2.2.2]

2.12.5 Authorization token verification failure handling within one PLMN

Requirement:

The NF Service producer shall verify the access token as follows:

- a) The NF Service producer ensures the integrity of the access token by verifying the signature using NRF's public key or checking the Medium Access Control (MAC) value using the shared secret. If integrity check is successful, the NF Service producer shall verify the claims in the access token as follows: It checks that the audience claim in the access token matches its own identity or the type of NF service producer. If a list of NSSAIs or list of NSI IDs is present, the NF service producer shall check that it serves the corresponding slice(s).
- b) If an NF Set ID is present, the NF Service Producer shall check the NF Set ID in the claim matches its own NF Set ID.
- c) If the access token contains "additional scope" information (i.e., allowed resources and allowed actions (service operations) on the resources), it checks that the additional scope matches the requested service operation.
- d) If scope is present, it checks that the scope matches the requested service operation.
- e) It checks that the access token has not expired by verifying the expiration time in the access token against the current data/time.

If the verification is successful, the NF Service producer shall execute the requested service and respond back to the NF Service consumer. Otherwise, it shall reply based on the Oauth 2.0 error response defined in RFC 6749. The NF service consumer may store the received token(s). Stored tokens may be re-used for accessing service(s) from producer NF type listed in claims (scope, audience) during their validity time.

[Ref [3]: TSDSI STD T1.3GPP 33.117-17.1.0 V.1.0.0. Section 4.2.2.2.3.1]

2.12.6 Protection against JSON injection attacks

Requirement:

NF Service Consumers communicate using JSON on the service-based interfaces with 5G-EIR.

5G-EIR shall never use the eval function to evaluate JSON data to prevent client-side JSON injections. 5G-EIR shall sanitize all data before serializing it to JSON, to prevent server-side JSON injections.

[Ref [19]: ENISA THREAT LANDSCAPE FOR 5G NETWORKS, December 2020]

ITSAR Number: ITSAR111152403 Page 52 of 70

Section 2.13: Other Security Requirements

2.13.1 Remote Diagnostic Procedure - Verification

Requirement:

If the 5G-EIR is providing Remote access for troubleshooting purposes/alarm maintenance then it shall be allowed only for authorized users, other than the root user.

All activities performed by the remote user are to be logged with the following parameters:

- a) User id
- b) Time stamp
- c) Interface type
- d) Event type
- e) Command/activity performed
- f) Result type (e.g., SUCCESS, FAILURE).
- g) IP Address of remote machine

[Ref[39]: GSMA 133: GSM Association Non-confidential Official Document NG.133 - Cloud Infrastructure Reference Architecture managed by OpenStack, section:2.2.7.7]

2.13.2 No System Password Recovery

Requirement:

No provision shall exist for 5G-EIR System / Root password recovery.

2.13.3 Secure System Software Revocation

Requirement:

Once the 5G-EIR software image is legally updated/upgraded with New Software Image, it shall not be possible to roll back to a previous software image. In case roll back is essential, it shall be done only by the administrator with appropriate non-repudiation controls.

5G-EIR shall support a well-established control mechanism for rolling back to previous software images.

2.13.4 Software Integrity Check-Installation

Requirement:

5G-EIR shall validate the software package integrity before the installation stage strictly using the Secure cryptographic controls prescribed in Table 1 of the latest document "ITSAR for Cryptographic Controls (ITSAR)" only.

ITSAR Number: ITSAR111152403 Page 53 of 70

Tampered software shall not be executed or installed if integrity check fails.

[Ref [3]: TSDSI STD T1.3GPP 33.117-17.1.0 V.1.0.0. Section 4.2.3.3.5]

2.13.5 Software Integrity Check- Boot

Requirement:

The 5G-EIR shall verify the integrity of a software component by comparing the result of a measurement of the component, typically a standard cryptographic hash generated strictly using the Secure cryptographic controls prescribed in Table 1 of the latest document "ITSAR for Cryptographic Controls" to the expected reference value.

Note: This may not be applicable for GVNP Type 1 and Type 2.

2.13.6 Unused Physical and Logical Interfaces Disabling

Requirement:

5G-EIR shall support the mechanism to verify both the physical and logical interfaces that exist in the product.

Physical and logical accessible interfaces (except console interface) which are not under use shall be disabled so that they remain inactive even in the event of reboot.

Note: This may not be applicable for GVNP Type 1 and Type 2.

2.13.7 Predefined accounts shall be deleted or disabled

Requirement

Predefined or default user accounts (other than Admin/Root) in 5G-EIR shall be deleted or disabled.

[Ref [3]: TSDSI STD T1.3GPP 33.117-17.1.0 V1.1.0. Section 4.2.3.4.2.2]

2.13.8 Correct handling of client credentials assertion validation failure

Requirement:

The verification of the Client credentials assertion shall be performed by the receiving node, i.e., NF Service Producer in the following way:

a) It validates the signature of the JSON Web Signature (JWS) as described in RFC 7515.

ITSAR Number: ITSAR111152403 Page 54 of 70

- b) If validates the timestamp (iat) and/or the expiration time (exp) as specified in RFC 7519.
- c) If the receiving node is the NF Service Producer, the NF service Producer validates the expiration time and it may validate the timestamp.
- d) It checks that the audience claim in the client credentials assertion matches its own type.

It verifies that the NF instance ID in the client credentials assertion matches the NF instance ID in the public key certificate used for signing the assertion.

[Ref [3]: TSDSI STD T1.3GPP 33.117-17.1.0 V.1.0.0. Section 4.2.2.2.4.1]

[Ref [16]: RFC 7515 - JSON Web Signature (JWS)] [Ref [17]: RFC 7519 - JSON Web Token (JWT)]

Note: Not applicable to Release 16 implementation, applicable to Release 17.

2.13.9 Isolation of Compromised Element

Requirement:

In case of any compromise of 5G-EIR, it shall be possible to isolate the 5G-EIR at network and/or compute/storage level. Such provisions shall be documented.

[Ref [21]: ENISA SECURITY IN 5G SPECIFICATIONS, Controls in 3GPP Security Specifications (5G SA) FEBRUARY 2021 Section 4.1.3]

ITSAR Number: ITSAR111152403 Page 55 of 70

Chapter 3- Specific Security Requirements

Section 3.1: 5G-EIR Database related requirements

3.1.1 Removal of default accounts in database

Requirement:

All default or predefined accounts (e.g., test@localhost) that are not required for the operation of the 5G-EIR database shall be deleted permanently.

[Ref [3]: TSDSI STD T1.3GPP 33.117 17.2.0 V1.2.0 Section 4.2.3.4.2.2]

3.1.2 Renaming of root/admin account in the database

Requirement:

The administrative (superuser) account on a 5G-EIR database (used for database administration) shall not have a simple/well-known name such as 'root@localhost' in order to avoid exposing a highly privileged account with an easy to guess name.

[Ref [29]: ITSAR for HSS V1.0.0 section 3.2]

3.1.3 Removal of default database

Requirement:

Default or test databases that are not required for normal operation of 5G-EIR shall be deleted.

[Ref [3]: TSDSI STD T1.3GPP 33.117 17.2.0 V1.2.0 Section 4.3.2.3]

3.1.4 Password management for the database

Requirement:

5G-EIR database shall only accept passwords that comply with the following complexity criteria:

- a) Absolute minimum length of 8 characters (shorter lengths shall be rejected by the network product). It shall not be possible setting this absolute minimum length to a lower value by configuration.
- b) Comprising at least three of the following categories:
 - i) at least 1 uppercase character (A-Z)
 - ii) at least 1 lowercase character (a-z)

ITSAR Number: ITSAR111152403 Page 56 of 70

- iii) at least 1 digit (0-9)
- iv) at least 1 special character (e.g., @;!\$.)

The default minimum length of password in the 5G-EIR database shall be 10 characters. The minimum length of characters in the passwords shall be configurable by the operator.

If a central system is used for user authentication, password policy is performed on the central system and additional assurance shall be provided that the central system enforces the same password complexity rules as laid down for the local system in this subclause.

If a central system is not used for user authentication, the assurance on password complexity rules shall be performed on the 5G-EIR Database.

When a user is changing a password or entering a new password, the system checks and ensures that it meets the password requirements.

- c) Following password expiration and reuse policy shall be used:
 - i) Password Expiration: Change immediately based on events, with an OEM/operator defined expiration "backstop".
 - ii) Password reuse restrictions: To prevent old passwords from being chosen again, reuse of at least last 5 passwords shall be denied.
- d) At least 2FA authentication shall be used for 5G-EIR database access.

[Ref [3]: TSDSI STD T1.3GPP 33.117 17.2.0 V1.2.0 Section 4.2.3.4.3.1]

[Ref [25]: CIS_Benchmarks_Password_Policy_Guide_v21.12]

3.1.5 Protection of the 5G-EIR database

Requirement:

5G-EIR database shall be protected as detailed below:

For sensitive data in (persistent or temporary) storage read access rights shall be restricted. Files of a system that are needed for the functionality shall be protected against manipulation.

In addition, the following rules apply for:

- Systems that need access to identification and authentication data in the clear, e.g. in order to perform an authentication. Such systems shall not store this data in the clear, but scramble or encrypt it by implementation-specific means.
- Systems that do not need access to sensitive data (e.g. user passwords) in the clear. Such systems shall hash this sensitive data.
- Stored files on the network product: examples for protection against manipulation are the use of cryptographic methods.

wherever encryption/hashing is mandated it shall be as per cryptographic controls prescribed in Table 1 of the latest document "ITSAR for Cryptographic Controls".

[Ref [3]: TSDSI STD T1.33.117-17.1.0 V1.1.0. Section 4.2.3.2.3]

ITSAR Number: ITSAR111152403 Page 57 of 70

3.1.6 Database specific logging

Requirement:

- a) Security events related to following database events shall be logged together with a unique reference (e.g., database name, user ID accessing the database) and the exact time the incident occurred.
 - i) Database Management Server Login (success or error) events
 - ii) Attempted/executed database statements/queries
- b) Information available in the logs about authentication attributes shall be masked.
- c) 5G-EIR shall support real-time forwarding of security event logging data to an external system. Secure transport protocols shall be used in accordance with section 2.1.2 of the current document.
- d) Log functions should support secure uploading of log files to a central location or to an external system for the 5G-EIR database that is logging.

[Ref [3]: TSDSI STD T1.33.117-17.1.0 V1.1.0. Section 4.2.3.6]

3.1.7 User privileges on the database

Requirement:

All 5G-EIR database server users shall perform only the operations that are permitted to them (as per the privileges assigned to them). Principle of 'least privilege' shall be used.

[Ref [3]: TSDSI STD T1.3GPP 33.117 17.2.0 V1.2.0 Section 4.2.3.4.6.1 and 4.2.3.4.6.2]

3.1.8 Unique Identity

Requirement:

All database user accounts shall be uniquely identified (for e.g., username, hostname) by the 5G-EIR database server.

The 5G-EIR database shall support a minimum number of 50 individual user accounts to support unique identification of individual user accounts.

[Ref [3]: TSDSI STD T1.3GPP 33.117 17.2.0 V1.2.0 Section 4.2.3.4.1.2 and Section 4.2.4.2.2]

3.1.9 Protection from attacks

Requirement:

a) 5G-EIR database shall be protected from database injection attacks.

ITSAR Number: ITSAR111152403 Page 58 of 70

- b) Port used by the database service shall not be accessed by unauthorized entities. 5G-EIR database shall use a different port other than the default port for its connections.
- c) Database shall support secure recovery from corruption, loss, damage.
- d) 5G-EIR shall support the potential protective measures which may include, but not limited to the following:
- i. Use stored procedures instead of implementing Direct queries
- ii. The number of queries an account can issue per hour shall be restricted.
- iii. The number of updates an account can issue per hour shall be restricted.
- iv. The number of times an account can connect to the server per hour shall be restricted
- v. The number of simultaneous connections to the server by an account shall be restricted
- vi. Validating all user inputs

[Ref [26]: https://owasp.org/www-community/attacks/SQL_Injection#]

3.1.10 5G-EIR Database Integrity

Requirement:

Systems and mechanisms shall be in place to ensure 5G-EIR database integrity. Documentation on specific methods or approaches used to address 5G-EIR database integrity shall be provided.

3.1.11 5G-EIR Database Availability

Requirement:

Systems and mechanisms shall be in place to ensure 5G-EIR database availability. Documentation on specific methods or approaches used to address 5G-EIR database availability shall be provided.

3.1.12 Support for 'Data Redaction' and 'Data Masking' feature

Requirement:

5G-EIR database shall support features of data redaction/log redaction and data masking to prevent exposure of sensitive data.

3.1.13 Terminate session on logout or session termination event

Requirement:

When a user logs out, or when any other session termination event occurs, the 5G-EIR database must delete the user session(s) to minimize the potential for session(s) to be hijacked.

[Ref [28]: NIST SP 800-53 Rev. 5: SC-23 SESSION AUTHENTICITY]

3.1.14 Fail in known secure state

ITSAR Number: ITSAR111152403 Page 59 of 70

Requirement:

5G-EIR database must transition to a known secure state if failure occurs.

The principle of secure failure indicates that components fail in a state that denies rather than grants access. That is, in a known secure state, neither a failure in a system function or mechanism nor any recovery action in response to failure leads to a violation of security policy. The system may provide all or part of the functionality of the original system, or it may completely shut itself down to prevent any further violation of security policies.

[Ref [28]: NIST SP 800-53 Rev. 5: SC-24 FAIL IN KNOWN STATE and SA-8 SECURITY AND PRIVACY ENGINEERING PRINCIPLES- (23), (24)]

3.1.15 Disable server-side scripting if not needed

Requirement:

5G-EIR database shall ensure that server-side scripting is disabled if not needed.

[Ref [29]: Security Standard – Database Management Systems (SS-005) section 11.2.3]

3.1.16 Database backup

Requirement:

The mechanisms for data base backups, integrity, consistency and availability shall be supported.

[Ref [29]: Security Standard – Database Management Systems (SS-005) section 11.5.1] [Ref [30]: OWASP Database_Security_Cheat_Sheet]

3.2 N5g-eir_EquipmentIdentityCheck API Scope related

Requirement:

5G-EIR shall ensure that N5g-eir_EquipmentIdentityCheck API defines a single scope consisting of the name of the service (i.e., "n5g-eir-eic"), and it does not define any additional scopes at resource or operation level.

[Ref [4]: TSDSI STD T1.3GPP 29.511-17.3.0 V1.1.0, Section 6.1.7.1]

ITSAR Number: ITSAR111152403 Page 60 of 70

Annexure-I

Definitions

- 1. **DDoS**: DDoS is a distributed denial-of-service attack that renders the victim un-usable by the external environment.
- 2. **Duplicate IMEI**: A non-unique IMEI contained in two or more different mobile devices. [36]
- 3. **Generic Network Product**: Generic Network Product (GNP) model as defined in Section 4.1 and 4.3 of TSDSI RPT T1.3GPP 33.926-16.4.0 V1.0.0
- 4. **Generic virtualized network product model (GVNP) Type 1**: GVNP Model as defined in Section 5.2.3 of TSDSI RPT T1.3GPP 33.818-17.1.0 V1.0.0
- 5. **Generic virtualized network product model (GVNP)Type 2**: GVNP Model as defined in Section 5.2.3 of TSDSI RPT T1.3GPP 33.818-17.1.0 V1.0.0
- 6. **Generic virtualized network product model (GVNP)Type 3**: GVNP Model as defined in Section 5.2.3 of TSDSI RPT T1.3GPP 33.818-17.1.0 V1.0.0
- 7. **Home Environment**: Responsible for overall provision and control of the Personal Service Environment of its subscribers. [13]
- 8. **International Mobile Station Equipment Identity (IMEI):** An "International Mobile Station Equipment Identity" is a unique number which shall be allocated to each individual mobile station equipment in the PLMN and shall be unconditionally implemented by the MS manufacturer. [31]
- 9. **Machine Accounts**: These will be used for authentication and authorization from system to system or between applications on a system and cannot be assigned to a single person or a group of persons. [3]
- 10. **Masking**: The process of systematically removing a field or replacing it with a value in a way that does not preserve the analytic utility of the value. [37]
- 11. **Mobile Equipment (ME)**: The Mobile Equipment is functionally divided into several entities, i.e., one or more Mobile Terminations (MT) and one or more Terminal Equipment (TE). [13]
- 12. **Network Function**: A 3GPP adopted or 3GPP defined processing function in a network, which has defined functional behaviour and 3GPP defined interfaces. A network function can be implemented either as a network element on a dedicated hardware, as a

ITSAR Number: ITSAR111152403 Page 61 of 70

- software instance running on a dedicated hardware, or as a virtualised function instantiated on an appropriate platform, e.g., on a cloud infrastructure. [1]
- 13. **NF service**: A functionality exposed by a NF through a service-based interface and consumed by other authorized NFs. [1]
- 14. **NF Set ID**: A NF Set Identifier (NF Set ID) is a globally unique identifier of a set of equivalent and interchangeable Control Plane NFs from a given network that provide distribution, redundancy and scalability. [3]
- 15. **Non-Access Stratum**: Protocols between UE and the core network that are not terminated in the RAN. [13]
- 16. **Original Equipment Manufacturer** (OEM): Manufacturer of communication and its related products under whose brand, the products are sold or proposed to be sold to operators in the country.
- 17. **Permanent Equipment Identifier (PEI)**: This identifier is defined for the 3GPP UE accessing the 5G System. The PEI can assume different formats for different UE types and use cases. The UE shall present the PEI to the network together with an indication of the PEI format being used. The PEI may be one of the following:
 - d. for UEs that support at least one 3GPP access technology, an IMEI or IMEISV, as defined in TS 23.003 [32];
 - e. PEI used in the case of W-5GAN access, MAC address, as further specified in clause 4.7.7 of TS 23.316 [33].
 - f. For UEs not supporting any 3GPP access technologies, the IEEE Extended Unique Identifier EUI-64 of the access technology the UE uses to connect to the 5GC. [1]

Examples:

imei-012345678901234 imeisv-0123456789012345 mac-00-00-5E-00-53-00 mac-00-00-5E-00-53-00-untrusted eui-AC-DE-48-23-45-67-01-9F. [34]

- 18. **Personal Service Environment**: Contains personalised information defining how subscribed services are provided and presented towards the user. Each subscriber of the Home Environment has her own Personal Service Environment. The Personal Service Environment is defined in terms of one or more User Profiles. [13]
- 19. **PLMN Area**: The PLMN area is the geographical area in which a PLMN provides communication services according to the specifications to mobile users. In the PLMN area, the mobile user can set up calls to a user of a terminating network. The terminating network may be a fixed network, the same PLMN, another PLMN or other

ITSAR Number: ITSAR111152403 Page 62 of 70

types of PLMN. Terminating network users can also set up calls to the PLMN. The PLMN area is allocated to a PLMN. It is determined by the service and network provider in accordance with any provisions laid down under national law. In general, the PLMN area is restricted to one country. It can also be determined differently, depending on the different telecommunication services, or type of MS. If there are several PLMNs in one country, their PLMN areas may overlap. In border areas, the PLMN areas of different countries may overlap. Administrations will have to take precautions to ensure that cross border coverage is minimized in adjacent countries unless otherwise agreed. [3]

- 20. **Protocol**: A formal set of procedures that are adopted to ensure communication between two or more functions within the same layer of a hierarchy of functions (source: ITU-T I.112). [13]
- 21. **Quality of Service (QoS)**: The collective effect of service performances which determine the degree of satisfaction of a user of a service. It is characterized by the combined aspects of performance factors applicable to all services, such as; [3]
 - service operability performance;
 - service accessibility performance;
 - service retainability performance;
 - service integrity performance;
 - other factors specific to each service.
- 22. **Redaction**: The removal of information from a document or dataset for legal or security purposes. [37]
- 23. **Sensitive data**: Data that may be used for authentication or may help to identify the user, such as user names, passwords, PINs, cryptographic keys, IMSIs, IMEIs, MSISDNs, or IP addresses of the UE, as well as files of a system that are needed for the functionality such as firmware images, patches, drivers or kernel modules. [3]
- 24. **Serving Network**: The serving network provides the user with access to the services of the home environment. [13]
- 25. **Stand-alone Non-Public Network:** A non-public network not relying on network functions provided by a PLMN.
- 26. **Stratum:** Grouping of protocols related to one aspect of the services provided by one or several domains. [3]
- 27. **System group account**: A predefined system account in the network product, usually with special privileges, which has a predefined user id and hence cannot be tied to a single user (individual) in a normal operating environment. [3]
- 28. **User Equipment**: A device allowing a user access to network services. The interface between the UE and the network is the radio interface. A User Equipment can be subdivided into a number of domains, the domains being separated by reference points. [3]

ITSAR Number: ITSAR111152403 Page 63 of 70

Annexure-II

Acronyms

3GPP - Third Generation Partnership Project

4G - Fourth Generation 5G - Fifth Generation 5G-CN - 5G Core Network

5GS - 5G System

5G-EIR - 5G-Equipment Identity Register

AAA - Authentication, Authorization and Accounting

AF - Application Function

AMF - Access and Mobility Management Function

AN - Access Network

API - Application Programming Interfaces

ARP - Address Resolution Protocol
AuSF - Authentication Server Function

BOOTP - Bootstrap Protocol

CAPTCHA - Completely Automated Public Turing test to tell Computers and

Humans Apart

CD - Compact Disk

CDP - Cisco Discovery Protocol
CPU - Central Processing Unit
CGI - Common Gateway Interface
CWE - Common Weakness Enumeration
DDoS - Distributed Denial of Service

DoT - Department of Telecommunications

DN - Data Network

DNS - Domain Name System
DVD - Digital Versatile Disk

EIR - Equipment Identity Register eMBB - Enhanced Mobile Broadband

EPC - Evolved Packet Core
EPS - Evolved Packet System

ETSI - European Telecommunications Standards Institute
E-UTRAN - Evolved Universal Terrestrial Radio Access Network

FTP - File Transfer Protocol gNB - Next Generation Node B

GRS80 - Geodetic Reference System 1980

GPS - Global Positioning System
GUI - Graphical User Interface

GVNP - Generalized Virtual Network Product

HE - Home Environment

HTTP - Hypertext Transfer Protocol

HTTPS - Hyper Text Transfer Protocol Secure ICMP - Internet Control Message Protocol

ICMPv4 - ICMP version 4
ICMPv6 - ICMP version 6

IE - Information Element

IEEE - Institute of Electrical and Electronics Engineers

IETF - Internet Engineering Task Force

IP - Internet Protocol
IPv4 - IP version 4
IPv6 - IP version 6

IPSec - Internet Protocol Security

IM - Instant Messaging

IMEI - International Mobile Equipment Identity

IMEISV - IMEI Software Version

IMPI - IP Multimedia Private Identity
 IMPU - IMS Public User Identity
 IMS - IP Multimedia Subsystem

IMT-2020 - International Mobile Telecommunications-2020

IP-SM-GW - IP-Short-Message-Gateway

ISO - International Organization for StandardizationITSAR - Indian Telecom Security Assurance Requirements

ITU - International Telecommunication Union

ITU-T - ITU - Telecommunications Standardization Sector

ISON - JavaScript Object Notation

LI - Lawful Interception

LLDP - Link Layer Discovery Protocol

LTE - Long Term Evolution

mMTC - Massive Machine Type Communication

MAC - Medium Access Control
ME - Mobile Equipment

MOP - Maintenance Operations Protocol

MSAS - Multi-functional Satellite Augmentation System

MSC - Mobile-services Switching Centre
N3IWF - Non-3GPP Interworking Function

NAS - Non-Access Stratum

NEF - Network Exposure Function

NF - Network Function

NFV - Network Function Virtualization

NG - Next Generation

ng-eNB - Next Generation e-NodeB

NG-RAN - Next Generation Radio Access Network

NR - New Radio

NRF - Network Repository Function

NSA - Non-Stand Alone

NSI ID - Network Slice Instance Identifier

NSSAI - Network Slice Selection Assistance Information

NTP - Network Time Protocol NTS - Network Time Security

NWDAF - Network Data Analytics Function

OAM - Operations, Administration and Management

OEM - Original Equipment Manufacturer

OS - Operating System

OSI - Open Systems Interconnection

OWASP - Open Worldwide Application Security Project

P2P - Peer-to-peer

PAD - Packet Assembler/Disassembler

PCF - Policy Control Function PDU - Protocol Data Unit

PEI - Permanent Equipment Identifier

PFD - Packet Flow Description
PLMN - Public Land Mobile Network

POI - Point of Interception PTP - Precision Time Protocol

QoS - Quality of Service
RAN - Radio Access Network
RAT - Radio Access Technology
RBAC - Role-Based Access Control
RCP - Rate Control Protocol
RDP - Remote Desktop Protocol

REST - Representational State Transfer

RPF - Reverse Path Filter
RSH - Remote Shell Protocol

RSSI - Received Signal Strength Indicator
RSTD - Reference Signal Time Difference
RTP - Real-time Transfer Protocol

SA - Stand Alone

SBA - Service Based Architecture
SBI - Service Based Interface

SC - Service Centre

SDN - Software Defined Networking

SET - SUPL Enabled Terminal

SFTP - Secure File Transfer Protocol
SIB - System Information Block
SLP - SUPL Location Platform

SM - Short Message

SMF - Session Management Function

SMS - Short Message Service

SMSF - Short Message Service Function

SN - Serving Network

SNMP - Simple Network Management Protocol

SSH - Secure Shell

SSI - Server Side Includes
SSL - Secure Sockets Layer

SUPI - Subscription Permanent Identifier

SUPL - Secure User Plane Location

SYN - Synchronize

TBS - Terrestrial Beacon System
TCP - Transmission Control Protocol

TEC - Telecommunication Engineering Centre

TFTP - Trivial File Transfer Protocol
TLS - Transport Layer Security
TP - Transmission Point

TRP - Transmission-Reception Point

TSDSI - Telecommunications Standards Development Society

TSTL - Telecom Security Testing Laboratory

UDM - Unified Data Management
UDP - User Datagram Protocol
UDR - Unified Data Repository

UE - User Equipment

UID - User ID UL - Uplink

UPF - User Plane Function

URLLC - Ultra Reliable and Low Latency Communications

URL - Uniform Resource Locator

USB - Universal Serial Bus

USIM - Universal Subscriber Identity Module

VN - Virtual Network

VPN - Virtual Private Network

Annexure-III

List of Submissions

List of Undertaking to be furnished by the OEM for EIR Security testing submissions.

- 1. Source Code Security Assurances (against test case 2.3.3)
- 2. Know Malware and backdoor check (against test case 2.3.4)
- 3. No unused software (against testcase 2.3.5)
- 4. No unsupported Components (against test case 2.4.2)
- 5. Avoidance of unspecified mode of access (against test-case 2.4.3)
- 6. Cryptographic module Security Assurance (against test case 2.6.2)
- 7. Cryptographic Algorithms Implementation Security Assurance (against test 2.6.3)

ITSAR Number: ITSAR111152403 Page 68 of 70

References

- 1. TSDSI STD T1.3GPP 23.501-17.6.0 V1.2.0, "System architecture for the 5G System (5GS); Stage 2, 3GPP TS 23.501 V17.6.0".
- 2. TSDSI STD T1.3GPP 33.501-17.7.0 V1.1.0, "Security architecture and procedures for 5G system; 3GPP TS 33.501 V17.7.0".
- 3. TSDSI STD T1.3GPP 33.117-17.1.0 V.1.0.0, "Catalogue of general security assurance requirements".
- 4. TSDSI STD T1.3GPP 29.511-17.3.0 V1.1.0, "Equipment Identity Register Services".
- 5. 3GPP TS 22.016 V17.0.1 (2022-05), "International Mobile Station Equipment Identities (IMEI)"
- 6. TSDSI STD T1.3GPP 33.210-17.1.0 V1.1.0, "Network Domain Security (NDS); IP network layer security".
- 7. https://cwe.mitre.org/top25/archive/2022/2022_cwe_top25.html
- 8. https://owasp.org/www-project-top-ten/
- 9. https://owasp.org/www-project-api-security/
- 10. RFC 8915 Network Time Security for the Network Time Protocol (NTP).
- 11. https://nvlpubs.nist.gov/nistpubs/FIPS/NIST.FIPS.140-2.pdf
- 12. https://nvd.nist.gov/vuln-metrics/cvss
- 13. 3GPP TR 21.905 V17.1.0 (2021-12), "Vocabulary for 3GPP Specifications".
- 14. RFC 3871 Operational Security Requirements for Large Internet Service Provider (ISP) IP Network Infrastructure.
- 15. RFC 6749 The OAuth 2.0 Authorization Framework.
- 16. RFC 7515 JSON Web Signature (JWS).
- 17. RFC 7519 ISON Web Token (IWT).
- 18. ENISA Recommendation "Standardization in support of the cybersecurity certification", Dec 2019.
- 19. ENISA THREAT LANDSCAPE FOR 5G NETWORKS, December 2020.
- 20. "Security Guidance for 5G Cloud Infrastructure Part III: Data Protection" by NSA & CISA https://www.cisa.gov/sites/default/files/publications/Security_Guidance_For_5G_Cloud_Infrastructures_Part_III_508_Compliant.pdf
- 21. ENISA SECURITY IN 5G SPECIFICATIONS, Controls in 3GPP Security Specifications (5G SA) FEBRUARY 2021 Section 4.1.3 https://www.enisa.europa.eu/publications/security-in-5g-specifications
- 22. CIS Password Policy guide
- 23. GSMA NG 133 Cloud Infrastructure Reference Architecture
- 24. NIST SP-800-209 Security Guidelines for Storage Infrastructure Section 4.3.6 AC-SSR39
- 25. TSDSI STD T1.3GPP 33.203-17.1.0 V1.0.0 "Access Security for IP-based Services".
- 26. https://owasp.org/www-community/attacks/SQL_Injection#
- 27. MongoDB Security Architecture WP.pdf
- 28. NIST SP 800-53 Rev. 5

- 29. Security Standard –Database Management Systems (SS-005) https://assets.publishing.service.gov.uk/government/uploads/system/uploads/attach ment_data/file/1175185/dwp-ss005-security-standard-database-management-systems.pdf
- 30. OWASP Database_Security_Cheat_Sheet https://cheatsheetseries.owasp.org/cheatsheets/Database_Security_Cheat_Sheet.html
- 31. 3GPP TS 22.016 v17.0.1 (2022-05) "International Mobile station Equipment Identities (IMEI)"
- 32. 3GPP TS 23.003, "Numbering, Addressing and Identification"
- 33. 3GPP TS 23.316, "Wireless and wireline convergence access support for the 5G System (5GS)"
- 34. 3GPP TS 29.571, "Common Data Types for Service Based Interfaces", Section 5.3.2.
- 35. ITU-T Series Q Supplement 73 "Guidelines for permissive versus restrictive system implementations to address counterfeit, stolen and illegal mobile devices"
- 36. GSMA FS.45 Version 2.0 (27 January 2022) "Device blocking and data sharing recommended practice" Section 5.10
- 37. NIST Glossary- https://csrc.nist.gov/glossary
- 38. 3GPP TS 29.501 V 17.1.0, 5G System; Principles and Guidelines for Services Definition; Stage 3, Section-6.2.
- 39. GSMA 133: GSM Association Non-confidential Official Document NG.133 Cloud Infrastructure Reference Architecture managed by OpenStack, section:2.2.7.7

ITSAR Number: ITSAR111152403 Page 70 of 70